CAT Skid


INNOVATION • RELIABILITY • PEDIGREE

AUSPROOF

INDEX

Description	Page
How to order	1
Cradle Codes	2
Full CAT Skid Assembly Codes	4-5
Assembly Saddle Codes	6-7
Set up Cradle Instructions	8-52
Skid Assembly Instructions	53-59
Cradle Stock Numbers	60
Accessories	61
Notes	62

TECHNICAL GUIDE

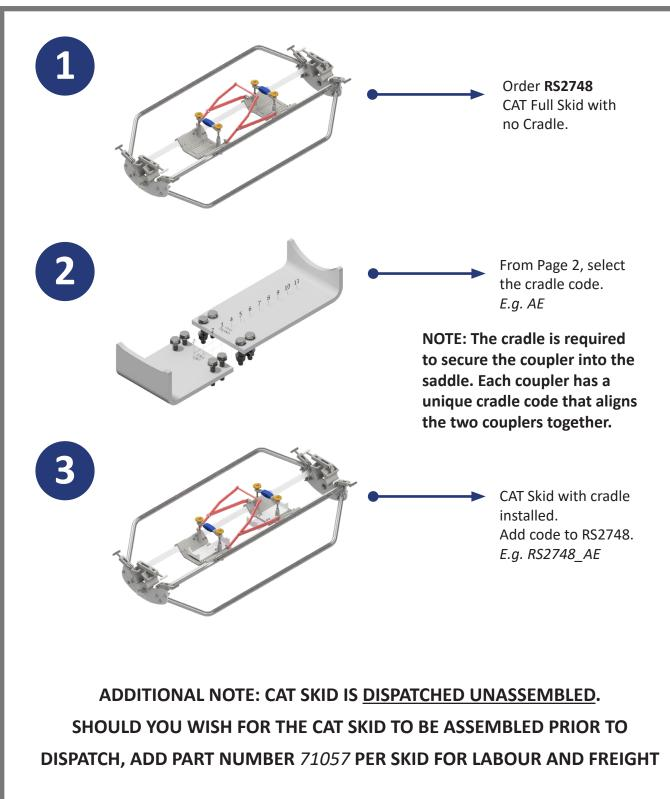


Full CAT Skid

Footprint:2475mmCentre of Coupler Height:517mmMass:165KG

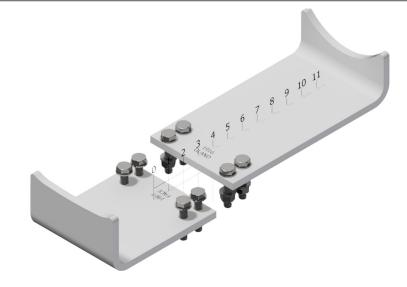
2475mm x 1000mm 517mm 165KG

HOW TO ORDER



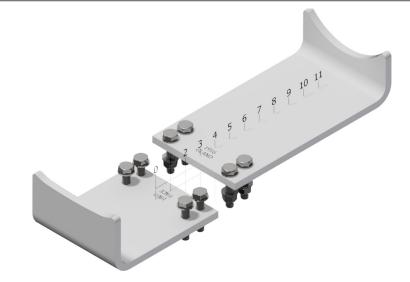
See Page 3 for complete full skids list.

CRADLE CODES



Code	Description	Installation Page
AA	CAT Cradle Plate AA Set (11KA 8B Body — KA Small Housing)	8
AB	CAT Cradle Plate AB Set (11KA 8B Body — KA Large Housing)	9
AC	CAT Cradle Plate AC Set (11KA 8B Body — KANS Small Housing)	10
AD	CAT Cradle Plate AD Set (11KA 8B Body — KANL Large Housing)	11
AE	CAT Cradle Plate AE Set (15KA Body — KA Small Housing)	12
AF	CAT Cradle Plate AF Set (15KA Body — KA Large Housing)	13
AG	CAT Cradle Plate AG Set (15KA Body — KANS Small Housing)	14
AH	CAT Cradle Plate AH Set (15KA Body — KANL Large Housing)	15
AI	CAT Cradle Plate AI Set (22KA Body — KA Small Housing)	16
AJ	CAT Cradle Plate AJ Set (22KA Body — KA Large Housing)	17
AK	CAT Cradle Plate AK Set (22KA Body — KANS Small Housing)	18
AL	CAT Cradle Plate AL Set (22KA Body — KANL Large Housing)	19
AM	CAT Cradle Plate AM Set (25 Body — KA Small Housing)	20
AN	CAT Cradle Plate AN Set (25 Body — KA Large Housing)	21
AO	CAT Cradle Plate AO Set (25 Body — KANS Small Housing)	22
AP	CAT Cradle Plate AP Set (25 Body — KANL Large Housing)	23
AQ	CAT Cradle Plate AQ Set (11 Old Style Body — OCL Large Housing)	24
AR	CAT Cradle Plate AR Set (11 Old Style Body — OCS Small Housing)	25
AS	CAT Cradle Plate AS Set (11 Old Style Body — OCNS Small Housing)	26
AT	CAT Cradle Plate AT Set (11 Old Style Body — OCNL Large Housing)	27
AU	CAT Cradle Plate AU Set (22 Old Style Body — OCL Large Housing)	28

CRADLE CODES



AV	CAT Cradle Plate AV Set (22 Old Style Body — OCS Small Housing)	29
AW	CAT Cradle Plate AW Set (22 Old Style Body — OCNS Small Housing)	30
AX	CAT Cradle Plate AX Set (22 Old Style Body — OCNL Large Housing)	31
AY	CAT Cradle Plate AY Set (15 Fibre Body — Fibre Large Housing)	32
AZ	CAT Cradle Plate AZ Set (15 Fibre Body — Fibre Small Housing)	33
BA	CAT Cradle Plate BA Set (35 Body — KA Small Housing)	34
BB	CAT Cradle Plate BB Set (35 Body — KA Large Housing)	35
BC	CAT Cradle Plate BC Set (35 Body — KANS Small Housing)	36
BD	CAT Cradle Plate BD Set (35 Body — KANL Large Housing)	37
BE	CAT Cradle Plate BE Set (6.6 Body — KA Small Housing)	38
BF	CAT Cradle Plate BF Set (6.6 Body — KA Large Housing)	39
BG	CAT Cradle Plate BG Set (6.6 Body — KANS Small Housing)	40
BH	CAT Cradle Plate BH Set (6.6 Body — KANL Large Housing)	41
BI	CAT Cradle Plate BI Set (8.7 Body — KA Small Housing)	42
BJ	CAT Cradle Plate BJ Set (8.7 Body — KA Large Housing)	43
BK	CAT Cradle Plate BK Set (8.7 Body — KANS Small Housing)	44
BL	CAT Cradle Plate BL Set (8.7 Body — KANL Large Housing)	45
BM	CAT Cradle Plate BM Set (35 FO Body — Large Housing)	46
BN	CAT Cradle Plate BN Set (35 FO Body — Small Housing)	47
BO	CAT Cradle Plate BO Set (Ex118BSS/RF — Small Housing)	48
BP	CAT Cradle Plate BP Set (11KA 4B Body — KA Small Housing)	49
BQ	CAT Cradle Plate BQ Set (11KA 4B Body — KA Large Housing)	50
BR	CAT Cradle Plate BR Set (11KA 4B Body — KANS Small Housing)	51
BS	CAT Cradle Plate BS Set (11KA 4B Body — KANL Large Housing)	52


TM_838

FULL CAT SKID ASSEMBLY CODES



RS		Code		Stock Number	Description
RS2748	+	AA	=	RS2748_AA	CAT Full Skid to suit AA Cradle
RS2748	+	AB	=	RS2748_AB	CAT Full Skid to suit AB Cradle
RS2748	+	AC	=	RS2748_AC	CAT Full Skid to suit AC Cradle
RS2748	+	AD	=	RS2748_AD	CAT Full Skid to suit AD Cradle
RS2748	+	AE	=	RS2748_AE	CAT Full Skid to suit AE Cradle
RS2748	+	AF	=	RS2748_AF	CAT Full Skid to suit AF Cradle
RS2748	+	AG	=	RS2748_AG	CAT Full Skid to suit AG Cradle
RS2748	+	AH	=	RS2748_AH	CAT Full Skid to suit AH Cradle
RS2748	+	AI	=	RS2748_AI	CAT Full Skid to suit AI Cradle
RS2748	+	AJ	=	RS2748_AJ	CAT Full Skid to suit AJ Cradle
RS2748	+	AK	=	RS2748_AK	CAT Full Skid to suit AK Cradle
RS2748	+	AL	=	RS2748_AL	CAT Full Skid to suit AL Cradle
RS2748	+	AM	=	RS2748_AM	CAT Full Skid to suit AM Cradle
RS2748	+	AN	=	RS2748_AN	CAT Full Skid to suit AN Cradle
RS2748	+	AO	=	RS2748_AO	CAT Full Skid to suit AO Cradle
RS2748	+	AP	=	RS2748_AP	CAT Full Skid to suit AP Cradle
RS2748	+	AQ	=	RS2748_AQ	CAT Full Skid to suit AQ Cradle
RS2748	+	AR	=	RS2748_AR	CAT Full Skid to suit AR Cradle
RS2748	+	AS	=	RS2748_AS	CAT Full Skid to suit AS Cradle
RS2748	+	AT	=	RS2748_AT	CAT Full Skid to suit AT Cradle
RS2748	+	AU	=	RS2748_AU	CAT Full Skid to suit AU Cradle
RS2748	+	AV	=	RS2748_AV	CAT Full Skid to suit AV Cradle
RS2748	+	AW	=	RS2748_AW	CAT Full Skid to suit AW Cradle


FULL CAT SKID ASSEMBLY CODES



RS		Code		Stock Number	Description
RS2748	+	AX	=	RS2748_AX	CAT Full Skid to suit AX Cradle
RS2748	+	AY	=	RS2748_AY	CAT Full Skid to suit AY Cradle
RS2748	+	AZ	=	RS2748_AZ	CAT Full Skid to suit AZ Cradle
RS2748	+	BA	=	RS2748_BA	CAT Full Skid to suit BA Cradle
RS2748	+	BB	=	RS2748_BB	CAT Full Skid to suit BB Cradle
RS2748	+	BC	=	RS2748_BC	CAT Full Skid to suit BC Cradle
RS2748	+	BD	=	RS2748_BD	CAT Full Skid to suit BD Cradle
RS2748	+	BE	=	RS2748_BE	CAT Full Skid to suit BE Cradle
RS2748	+	BF	=	RS2748_BF	CAT Full Skid to suit BF Cradle
RS2748	+	BG	=	RS2748_BG	CAT Full Skid to suit BG Cradle
RS2748	+	BH	=	RS2748_BH	CAT Full Skid to suit BH Cradle
RS2748	+	BI	=	RS2748_BI	CAT Full Skid to suit BI Cradle
RS2748	+	BJ	=	RS2748_BJ	CAT Full Skid to suit BJ Cradle
RS2748	+	BK	=	RS2748_BK	CAT Full Skid to suit BK Cradle
RS2748	+	BL	=	RS2748_BL	CAT Full Skid to suit BL Cradle
RS2748	+	BM	=	RS2748_BM	CAT Full Skid to suit BM Cradle
RS2748	+	BN	=	RS2748_BN	CAT Full Skid to suit BN Cradle
RS2748	+	BO	=	RS2748_BO	CAT Full Skid to suit BO Cradle
RS2748	+	BP	=	RS2748_BP	CAT Full Skid to suit BP Cradle
RS2748	+	BQ	=	RS2748_BQ	CAT Full Skid to suit BQ Cradle
RS2748	+	BR	=	RS2748_BR	CAT Full Skid to suit BR Cradle
RS2748	+	BS	=	RS2748_BS	CAT Full Skid to suit BS Cradle

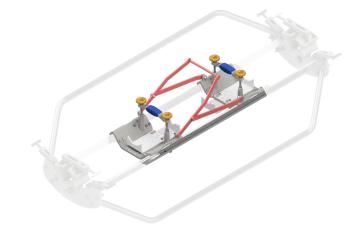
TM_838

ASSEMBLY SADDLE CODES



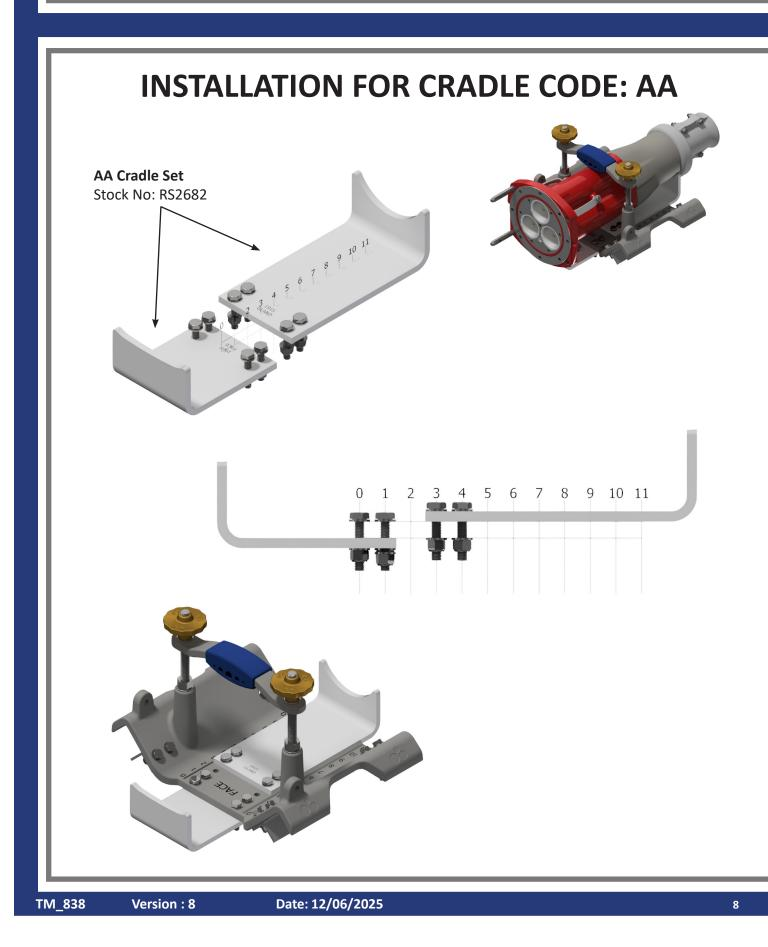
Code	Description
RS2738_AA	Assembled Saddle with Cradle Plate AA Set (11KA 8B Body — KA Small Housing)
RS2738_AB	Assembled Saddle with Cradle Plate AB Set (11KA 8B Body — KA Large Housing)
RS2738_AC	Assembled Saddle with Cradle Plate AC Set (11KA 8B Body — KANS Small Housing)
RS2738_AD	Assembled Saddle with Cradle Plate AD Set (11KA 8B Body — KANL Large Housing)
RS2738_AE	Assembled Saddle with Cradle Plate AE Set (15KA Body — KA Small Housing)
RS2738_AF	Assembled Saddle with Cradle Plate AF Set (15KA Body — KA Large Housing)
RS2738_AG	Assembled Saddle with Cradle Plate AG Set (15KA Body — KANS Small Housing)
RS2738_AH	Assembled Saddle with Cradle Plate AH Set (15KA Body — KANL Large Housing)
RS2738_AI	Assembled Saddle with Cradle Plate AI Set (22KA Body — KA Small Housing)
RS2738_AJ	Assembled Saddle with Cradle Plate AJ Set (22KA Body — KA Large Housing)
RS2738_AK	Assembled Saddle with Cradle Plate AK Set (22KA Body — KANS Small Housing)
RS2738_AL	Assembled Saddle with Cradle Plate AL Set (22KA Body — KANL Large Housing)
RS2738_AM	Assembled Saddle with Cradle Plate AM Set (25 Body — KA Small Housing)
RS2738_AN	Assembled Saddle with Cradle Plate AN Set (25 Body — KA Large Housing)
RS2738_AO	Assembled Saddle with Cradle Plate AO Set (25 Body — KANS Small Housing)
RS2738_AP	Assembled Saddle with Cradle Plate AP Set (25 Body — KANL Large Housing)
RS2738_AQ	Assembled Saddle with Cradle Plate AQ Set (11 Old Style 8B Body — OCL Large Housing)
RS2738_AR	Assembled Saddle with Cradle Plate AR Set (11 Old Style 8B Body — OCS Small Housing)
RS2738_AS	Assembled Saddle with Cradle Plate AS Set (11 Old Style 8B Body — OCNS Small Housing)
RS2738_AT	Assembled Saddle with Cradle Plate AT Set (11 Old Style 8B Body — OCNL Large Housing)
RS2738_AU	Assembled Saddle with Cradle Plate AU Set (22 Old Style Body — OCL Large Housing)
RS2738_AV	Assembled Saddle with Cradle Plate AV Set (22 Old Style Body — OCS Small Housing)

ASSEMBLY SADDLE CODES

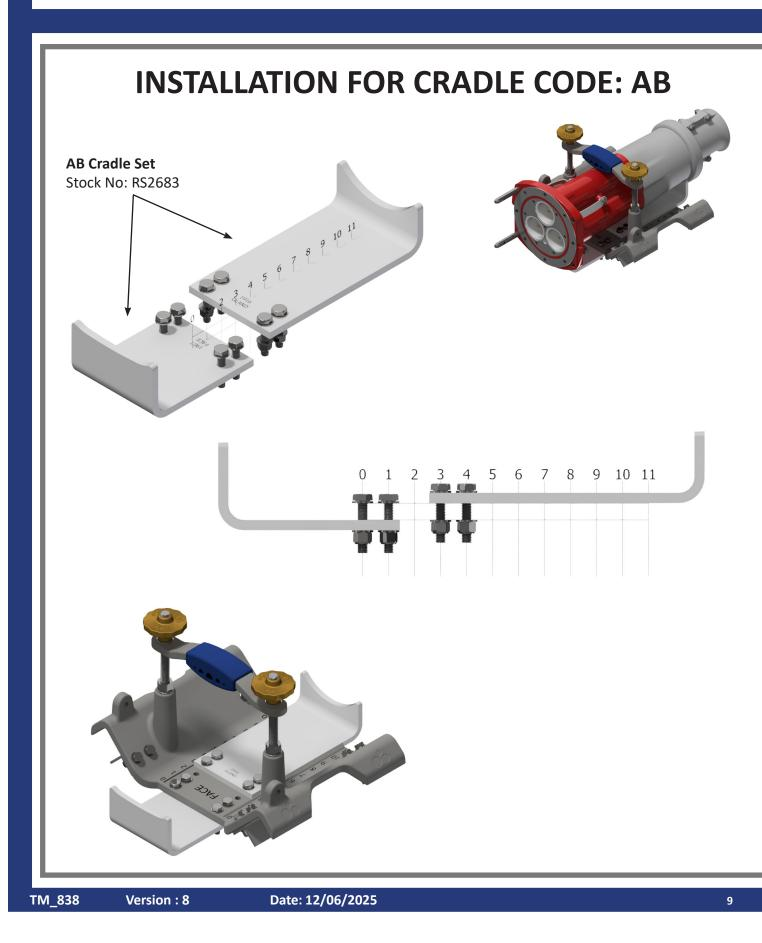


Code	Description
RS2738_AW	Assembled Saddle with Cradle Plate AW Set (22 Old Style Body — OCNS Small Housing)
RS2738_AX	Assembled Saddle with Cradle Plate AX Set (22 Old Style Body — OCNL Large Housing)
RS2738_AY	Assembled Saddle with Cradle Plate AY Set (15 Fibre Body — Fibre Large Housing)
RS2738_AZ	Assembled Saddle with Cradle Plate AZ Set (15 Fibre Body — Fibre Small Housing)
RS2738_BA	Assembled Saddle with Cradle Plate BA Set (35 Body — KA Small Housing)
RS2738_BB	Assembled Saddle with Cradle Plate BB Set (35 Body — KA Large Housing)
RS2738_BC	Assembled Saddle with Cradle Plate BC Set (35 Body — KANS Small Housing)
RS2738_BD	Assembled Saddle with Cradle Plate BD Set (35 Body — KANL Large Housing)
RS2738_BE	Assembled Saddle with Cradle Plate BE Set (6.6 Body — KA Small Housing)
RS2738_BF	Assembled Saddle with Cradle Plate BF Set (6.6 Body — KA Large Housing)
RS2738_BG	Assembled Saddle with Cradle Plate BG Set (6.6 Body — KANS Small Housing)
RS2738_BH	Assembled Saddle with Cradle Plate BH Set (6.6 Body — KANL Large Housing)
RS2738_BI	Assembled Saddle with Cradle Plate BI Set (8.7 Body — KA Small Housing)
RS2738_BJ	Assembled Saddle with Cradle Plate BJ Set (8.7 Body — KA Large Housing)
RS2738_BK	Assembled Saddle with Cradle Plate BK Set (8.7 Body — KANS Small Housing)
RS2738_BL	Assembled Saddle with Cradle Plate BL Set (8.7 Body — KANL Large Housing)
RS2738_BM	Assembled Saddle with Cradle Plate BM Set (35 FO Body — Large Housing)
RS2738_BN	Assembled Saddle with Cradle Plate BN Set (35 FO Body — Small Housing)
RS2738_BO	Assembled Saddle with Cradle Plate BO Set (Ex118BSS/RF — Small Housing)
RS2738_BP	Assembled Saddle with Cradle Plate BP Set (11KA 4B Body — KA Small Housing)
RS2738_BQ	Assembled Saddle with Cradle Plate BQ Set (11KA 4B Body — KA Large Housing)
RS2738_BR	Assembled Saddle with Cradle Plate BR Set (11KA 4B Body — KANS Small Housing)
RS2738_BS	Assembled Saddle with Cradle Plate BS Set (11KA 4B Body — KANL Large Housing)

CRADLE PLATE TO SUIT: 11KA 8 BOLT BODY - KA SMALL HOUSING

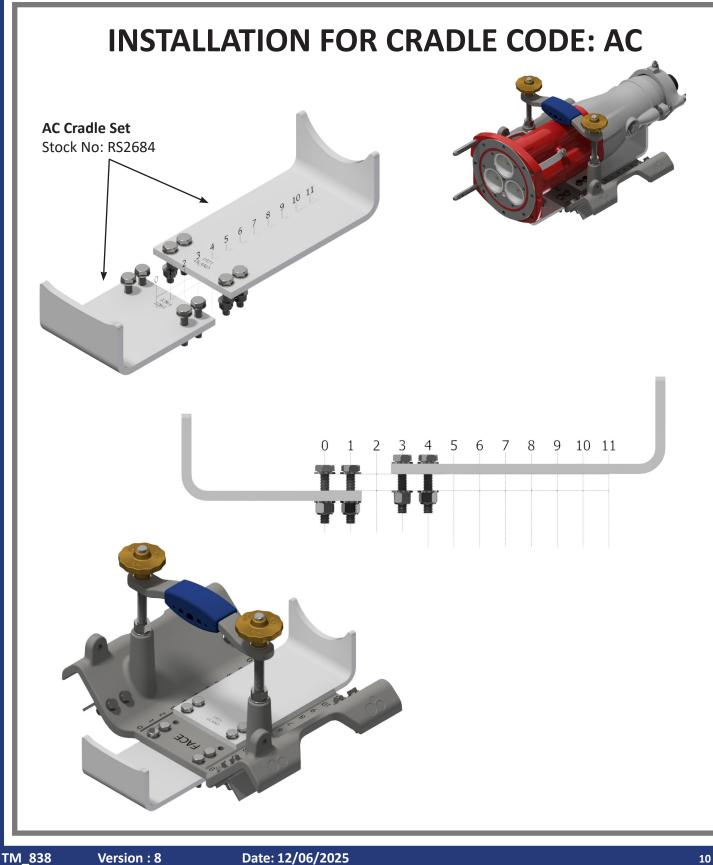


CRADLE PLATE TO SUIT: 11KA 8 BOLT BODY - KA LARGE HOUSING

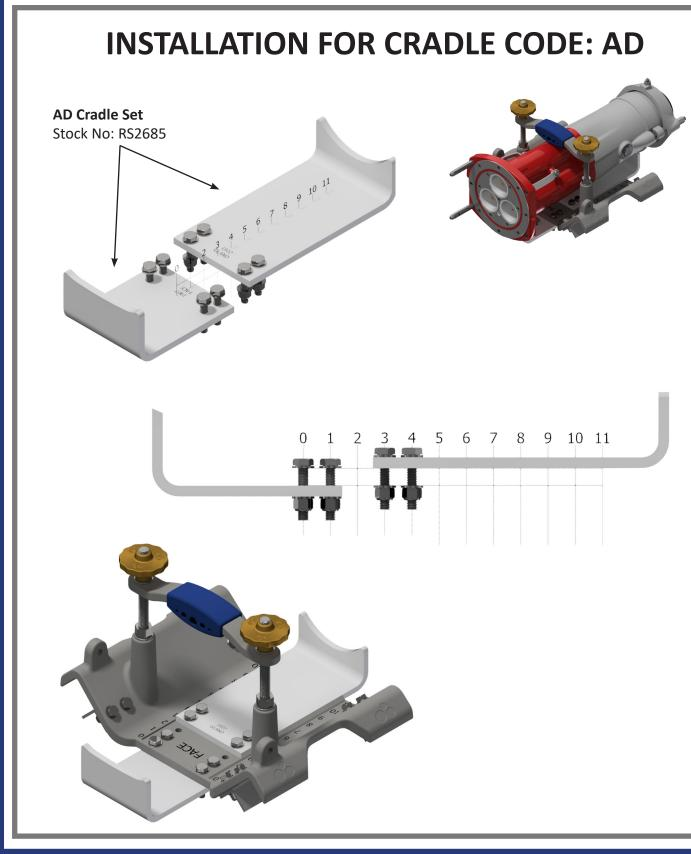


AUSPROOF

CRADLE PLATE TO SUIT: 11KA 8 BOLT BODY - KANS SMALL HOUSING

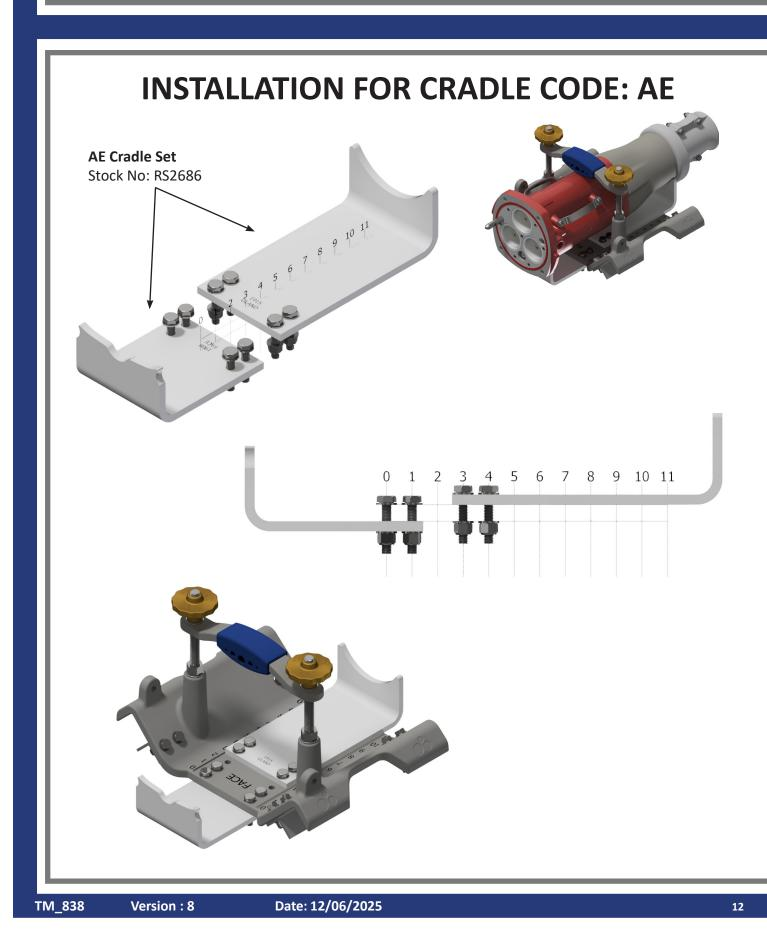


CRADLE PLATE TO SUIT: 11KA 8 BOLT BODY - KANL LARGE HOUSING



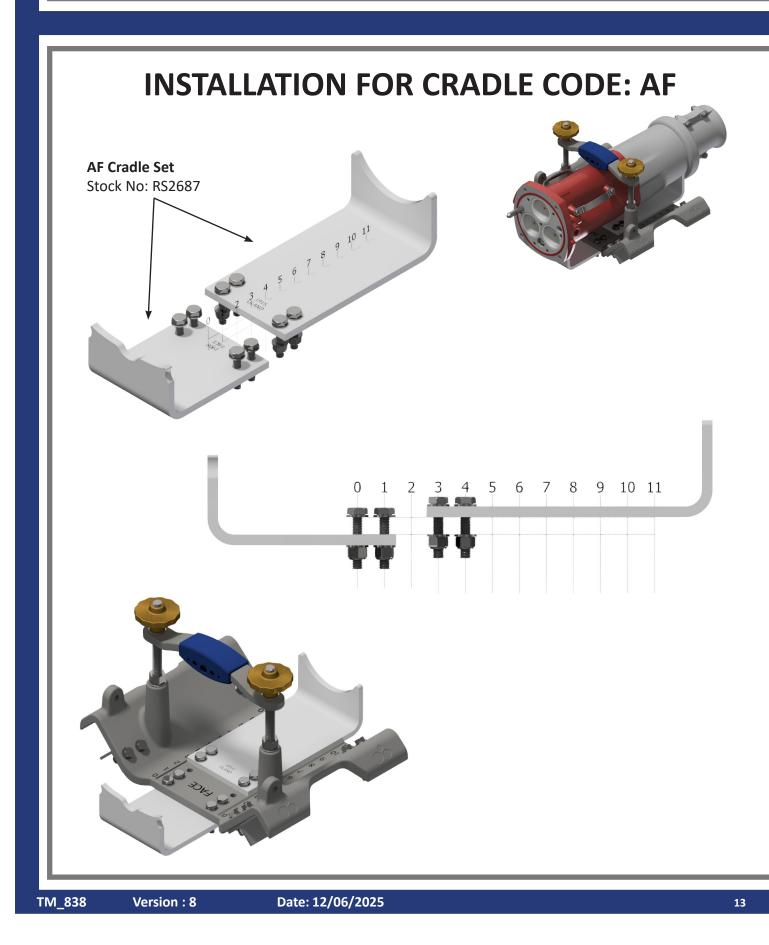
AUSPROOF

CRADLE PLATE TO SUIT: 15KA BODY - KA SMALL HOUSING

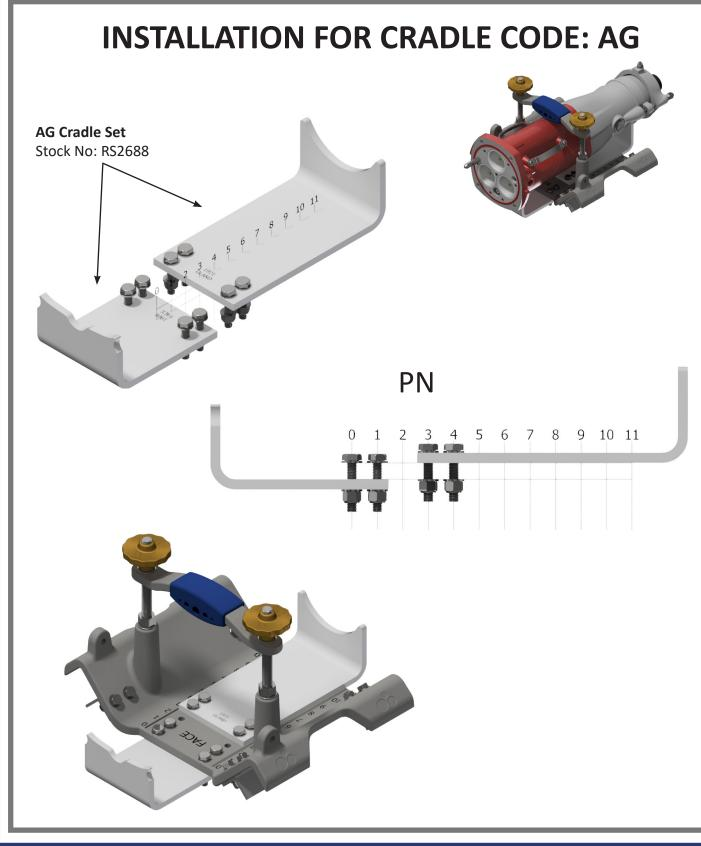


AUSPROOF

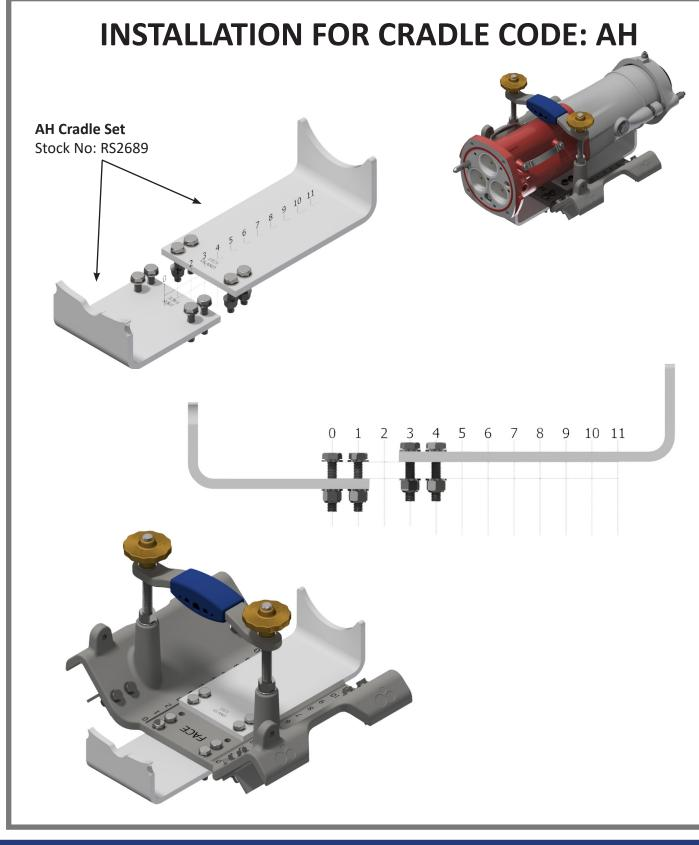
CRADLE PLATE TO SUIT: 15KA BODY - KA LARGE HOUSING



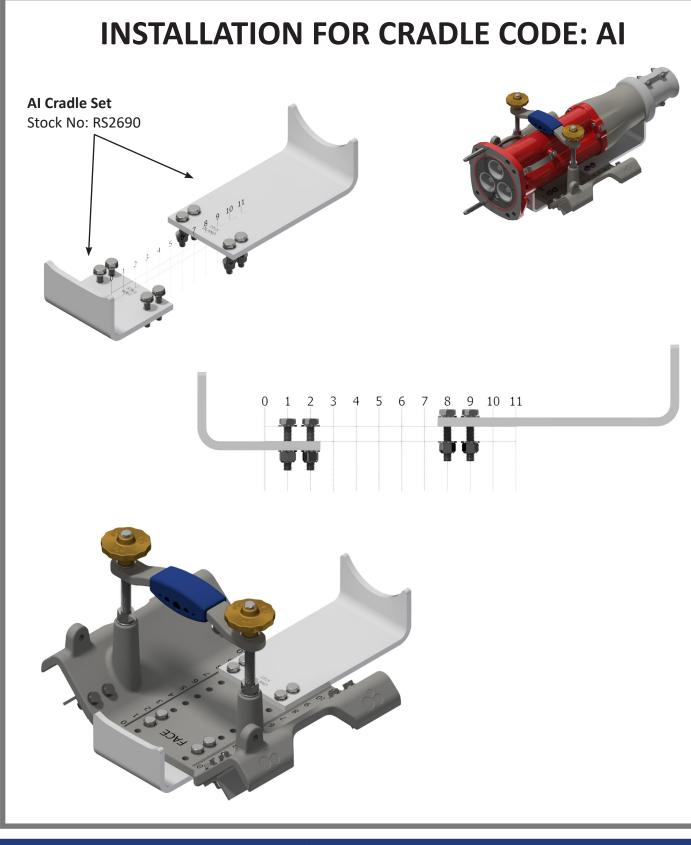
CRADLE PLATE TO SUIT: 15KA BODY - KANS SMALL HOUSING



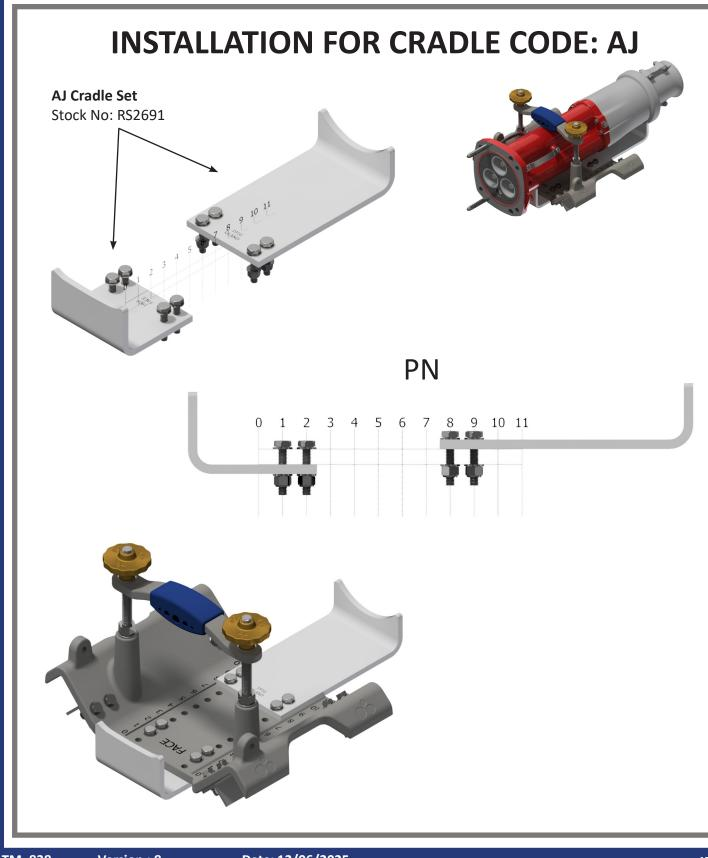
CRADLE PLATE TO SUIT: 15KA BODY - KANL LARGE HOUSING



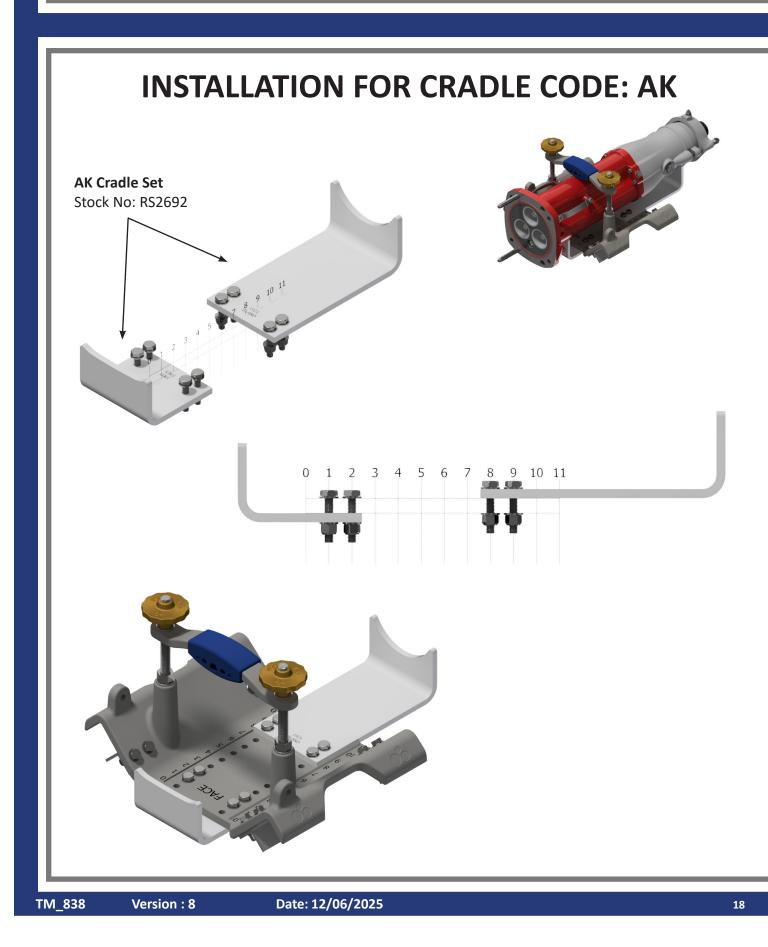
CRADLE PLATE TO SUIT: 22KA BODY - KA SMALL HOUSING





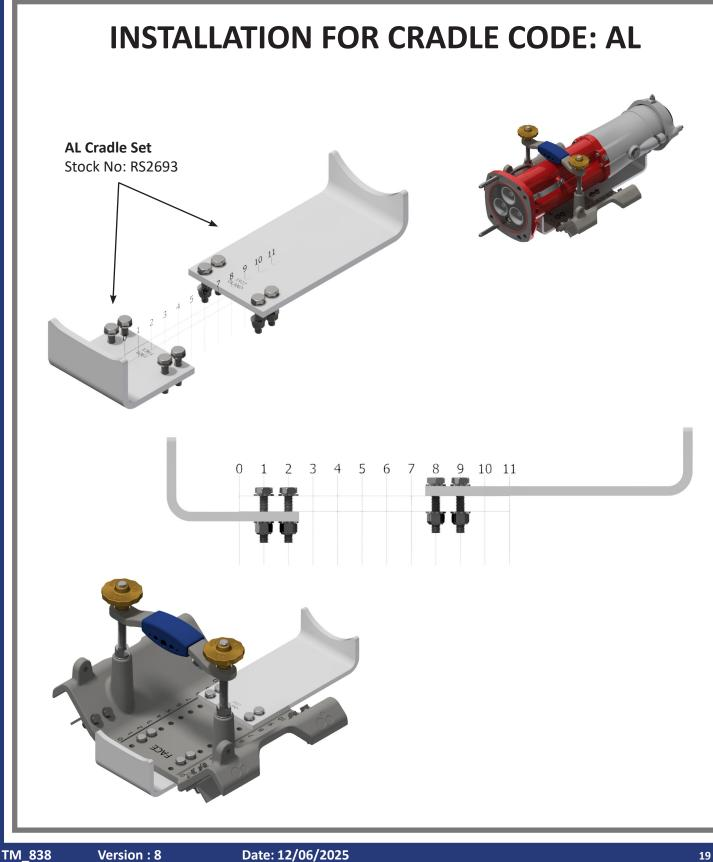


CRADLE PLATE TO SUIT: 22KA BODY - KANS SMALL HOUSING




AUSPROOF

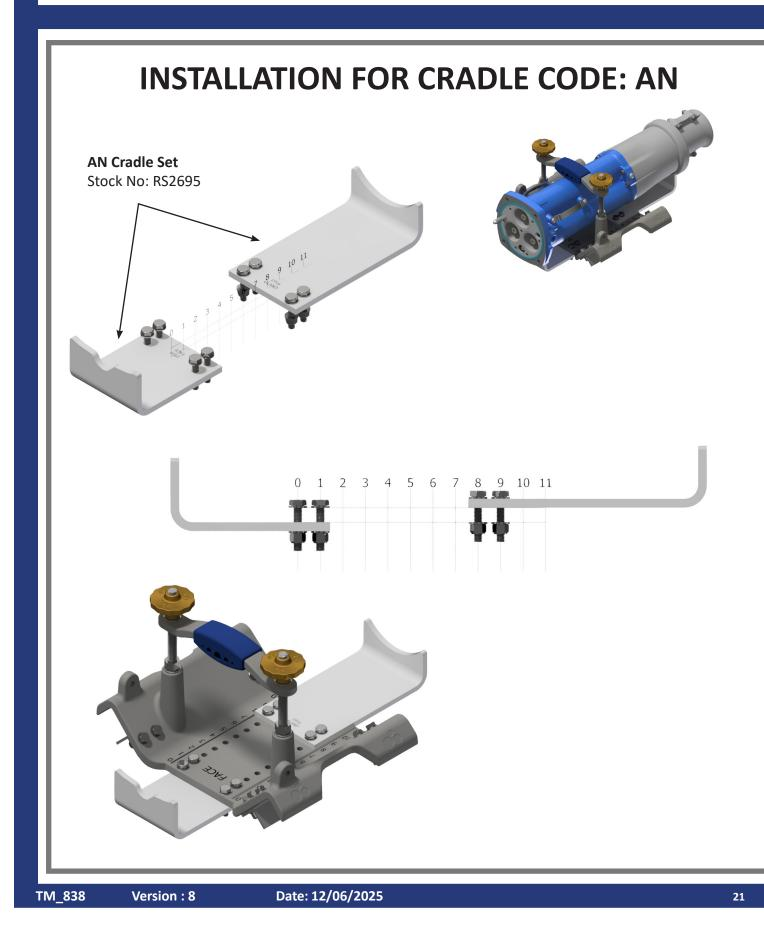
CRADLE PLATE TO SUIT: 22KA BODY - KANL LARGE HOUSING



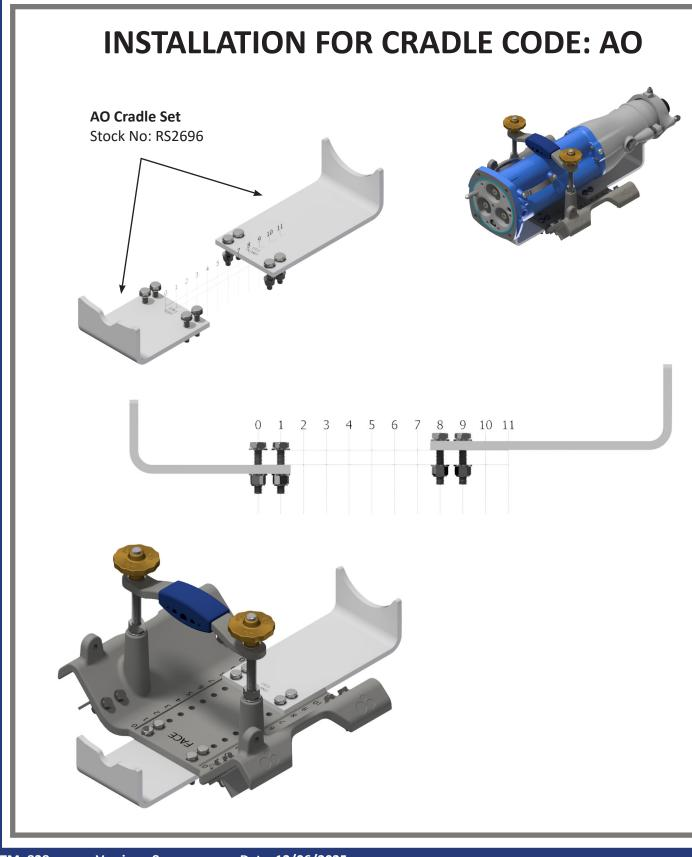




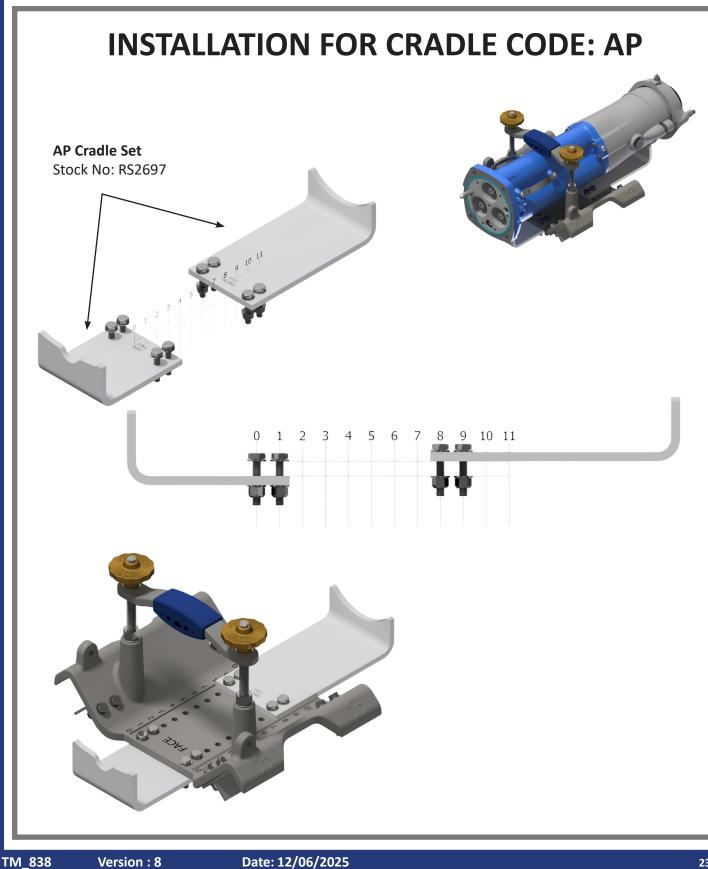






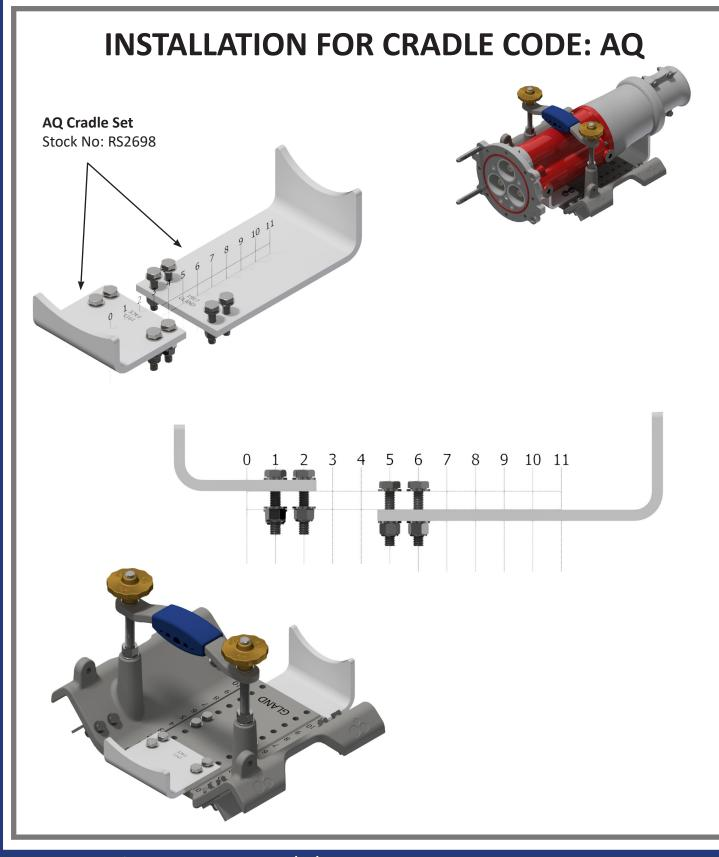




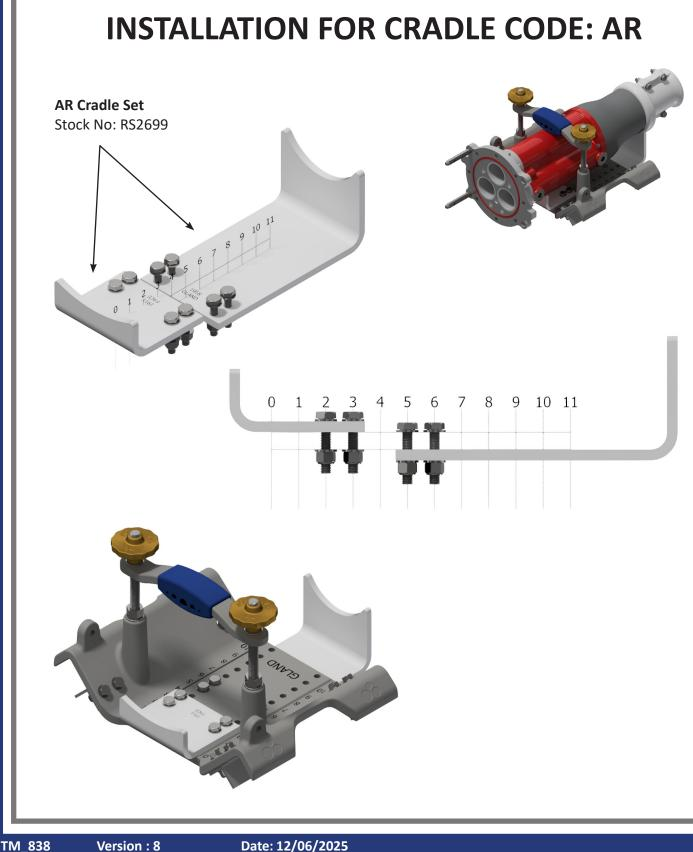


Date: 12/06/2025

CRADLE PLATE TO SUIT: 11 OLD STYLE BODY - OCL LARGE HOUSING

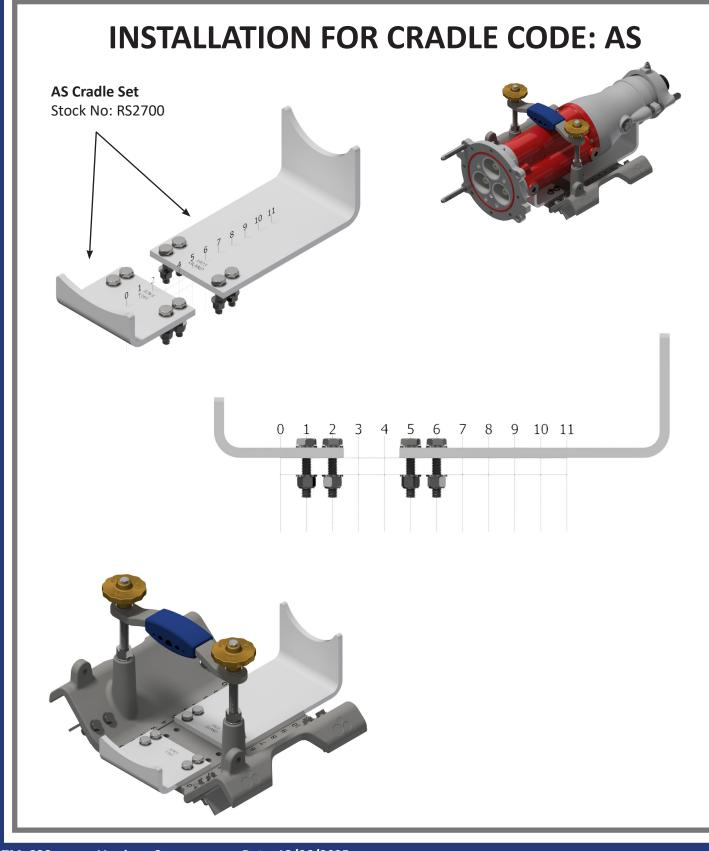




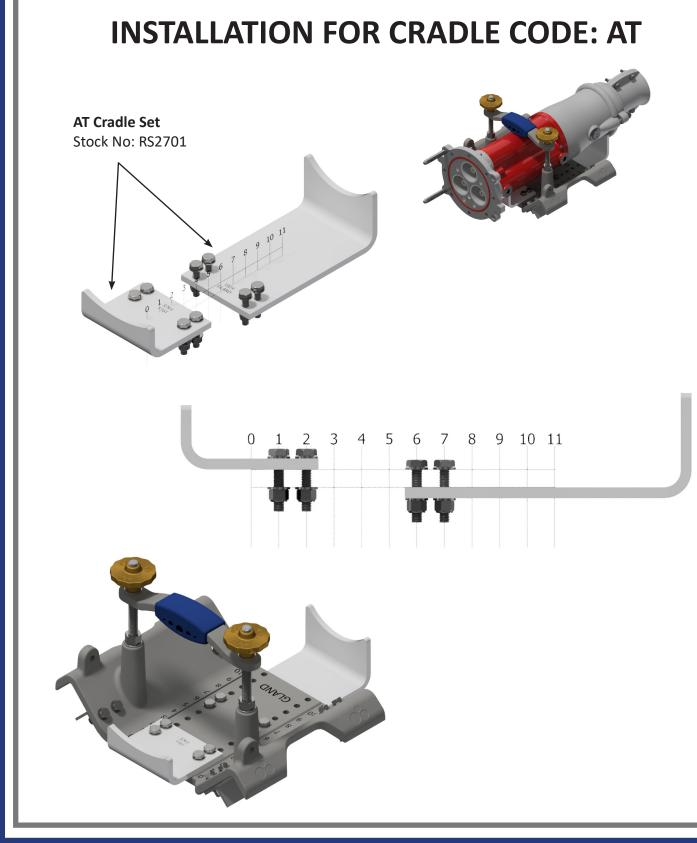


Date: 12/06/2025

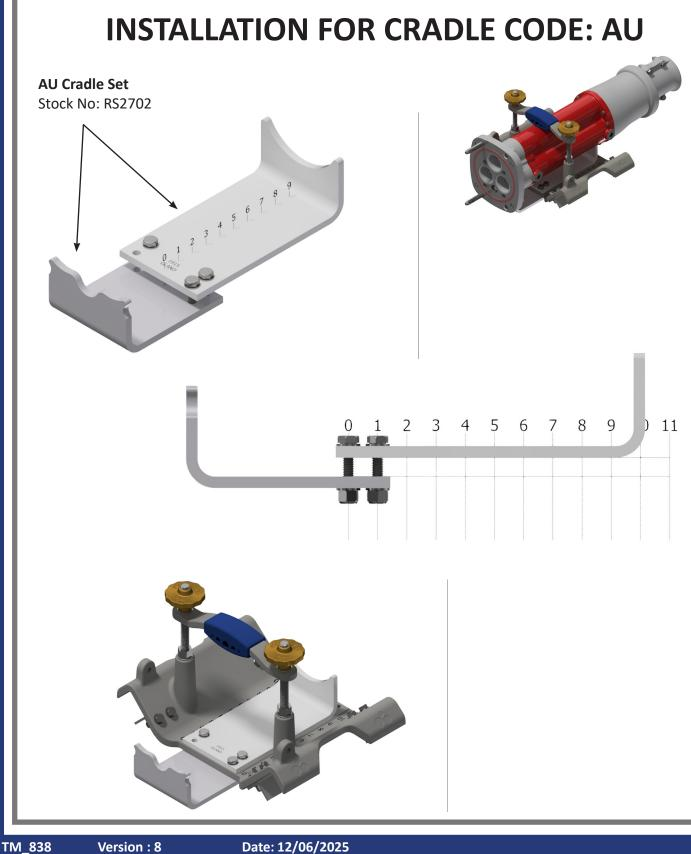
CRADLE PLATE TO SUIT: 11 OLD STYLE BODY - OCNS SMALL HOUSING



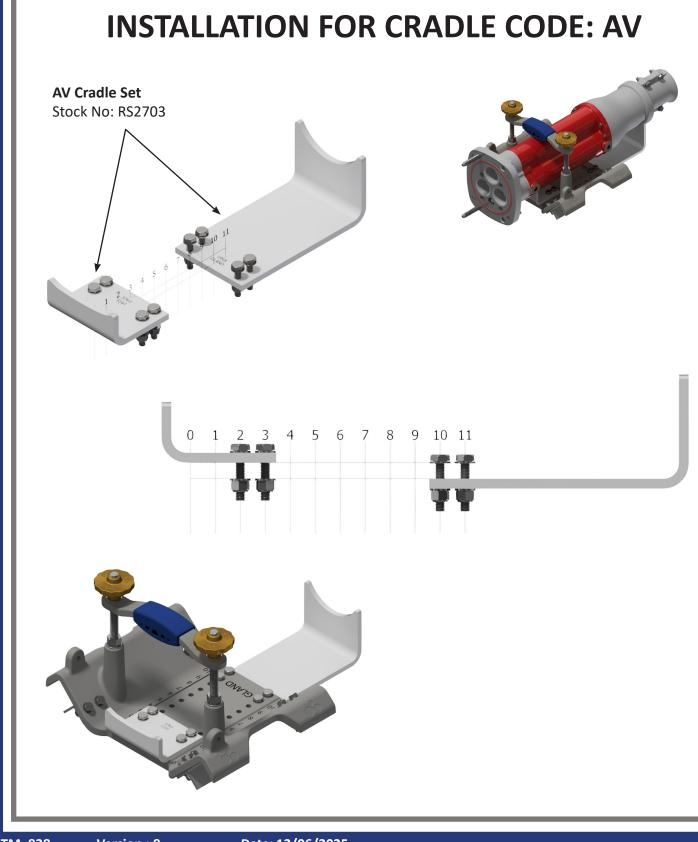




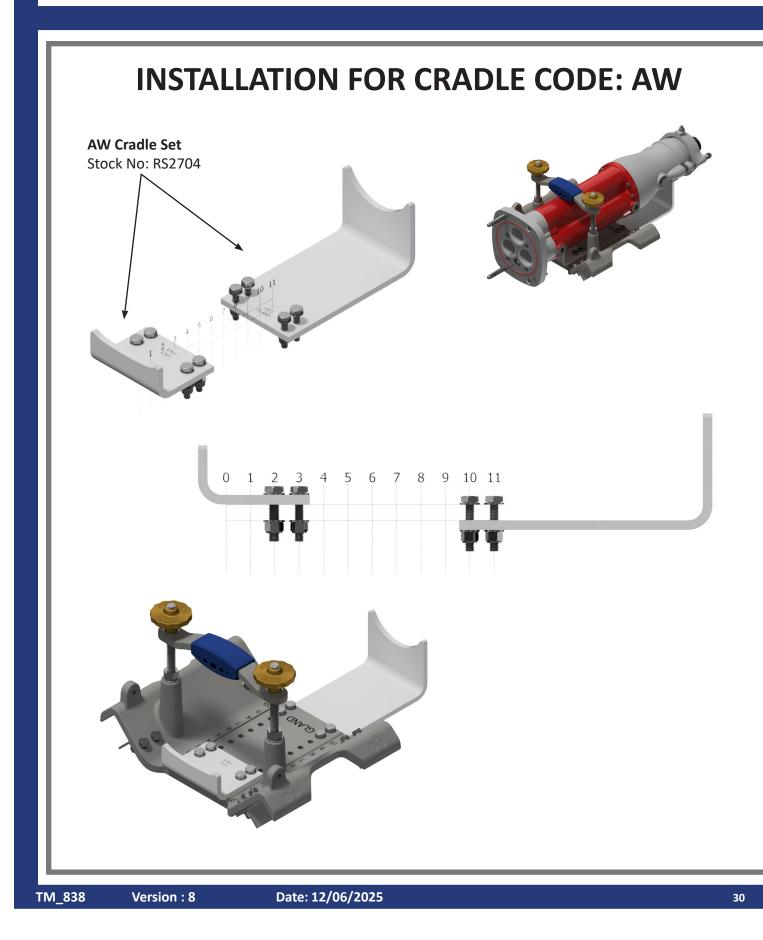




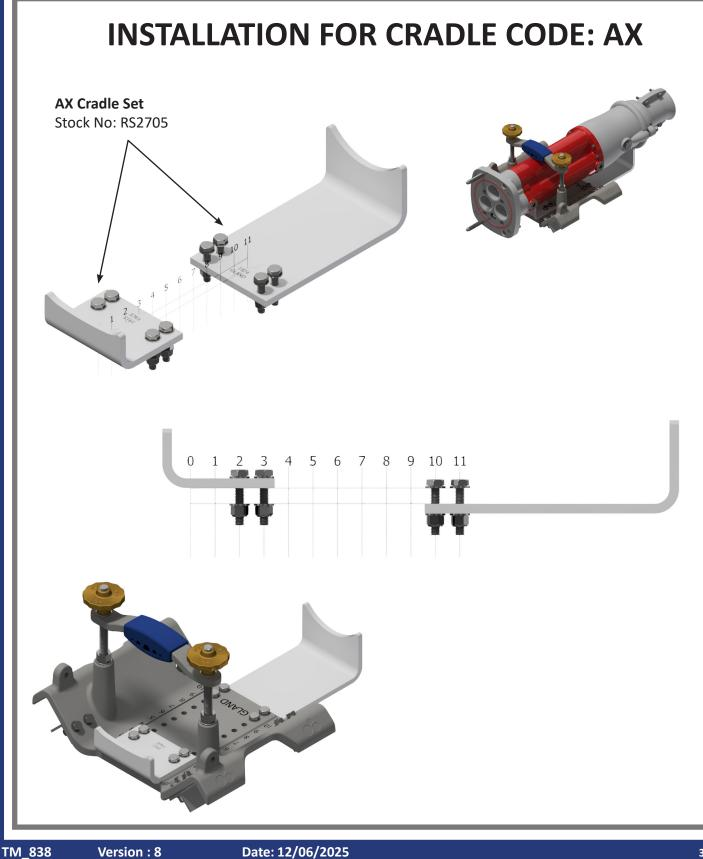




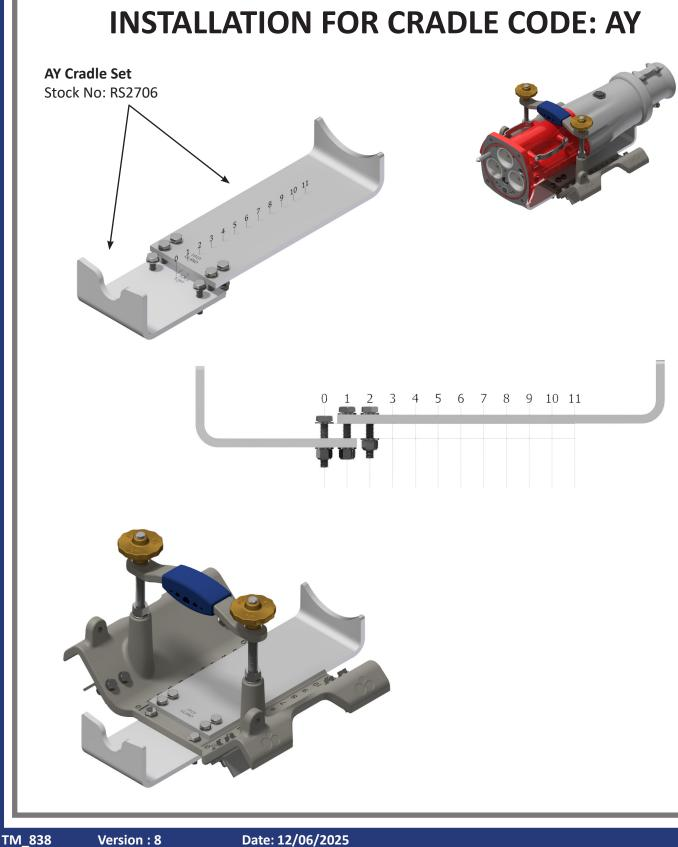




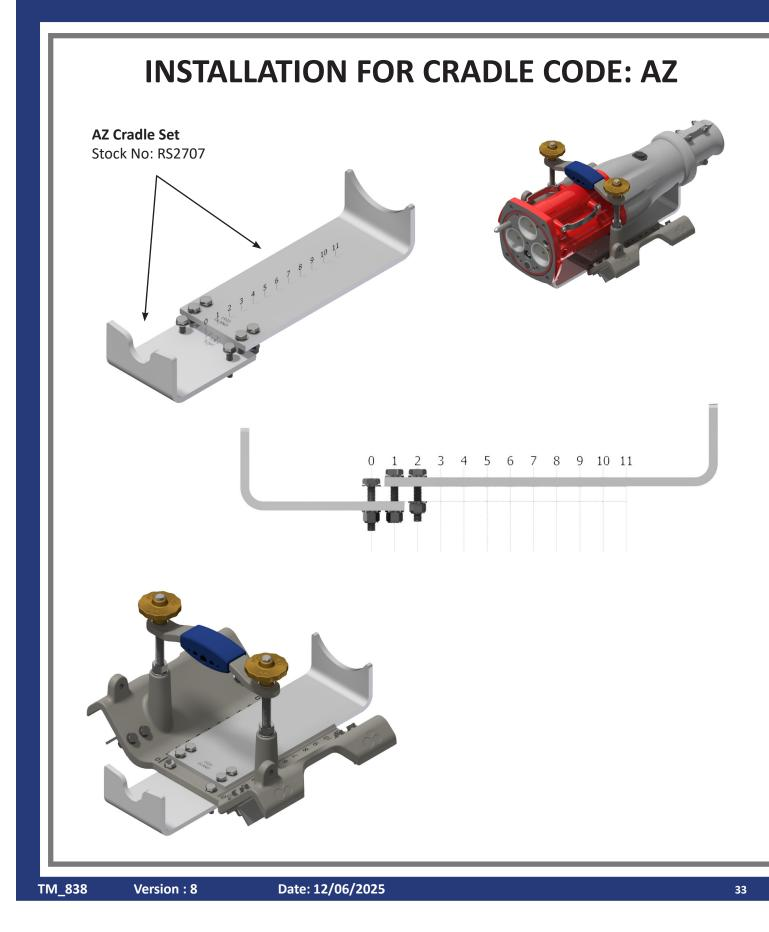
AUSPROOF CRADLE PLATE TO SUIT: 22 OLD STYLE BODY - OCNL LARGE HOUSING



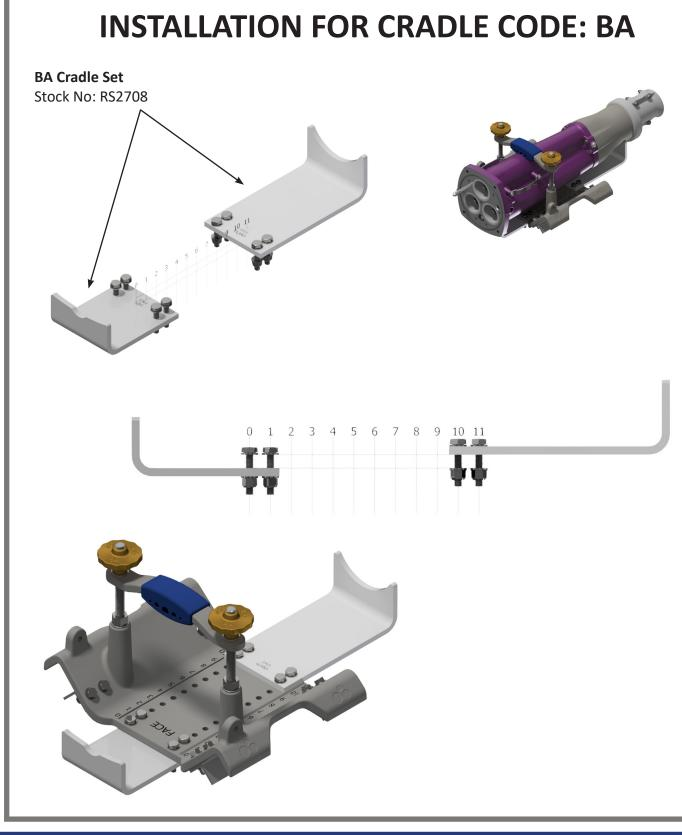




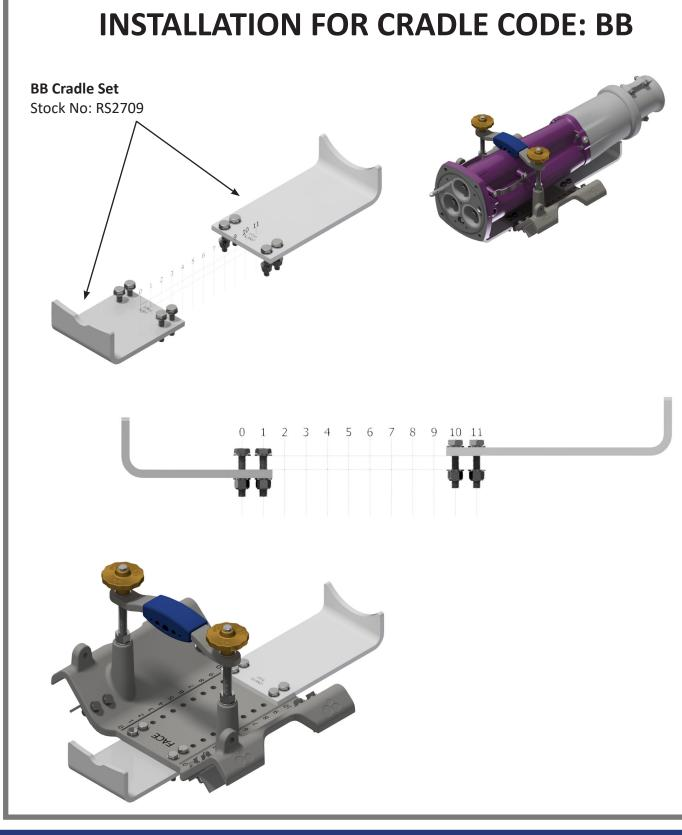
CRADLE PLATE TO SUIT: 15 FIBRE BODY - FIBRE SMALL HOUSING



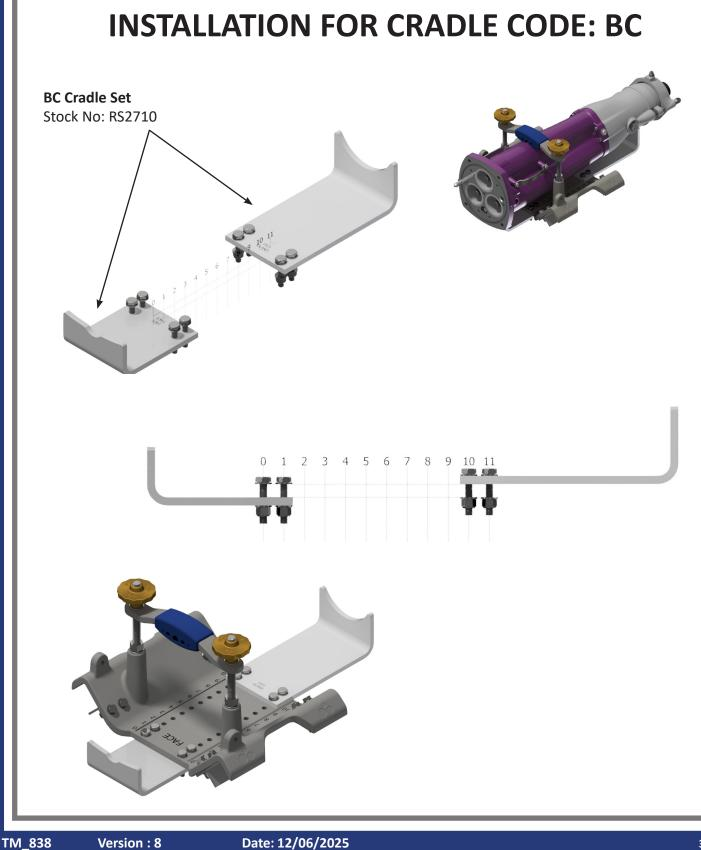




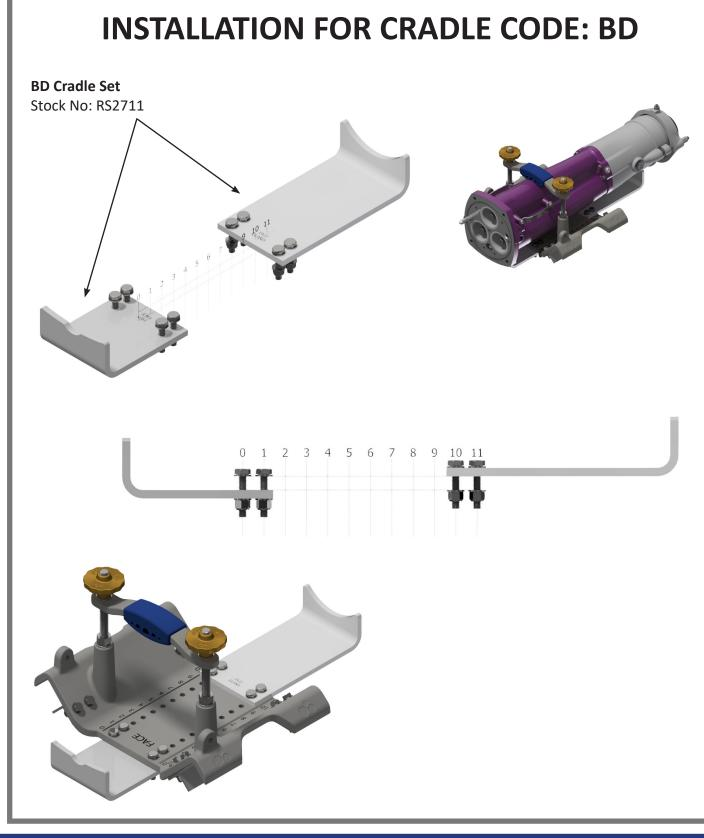




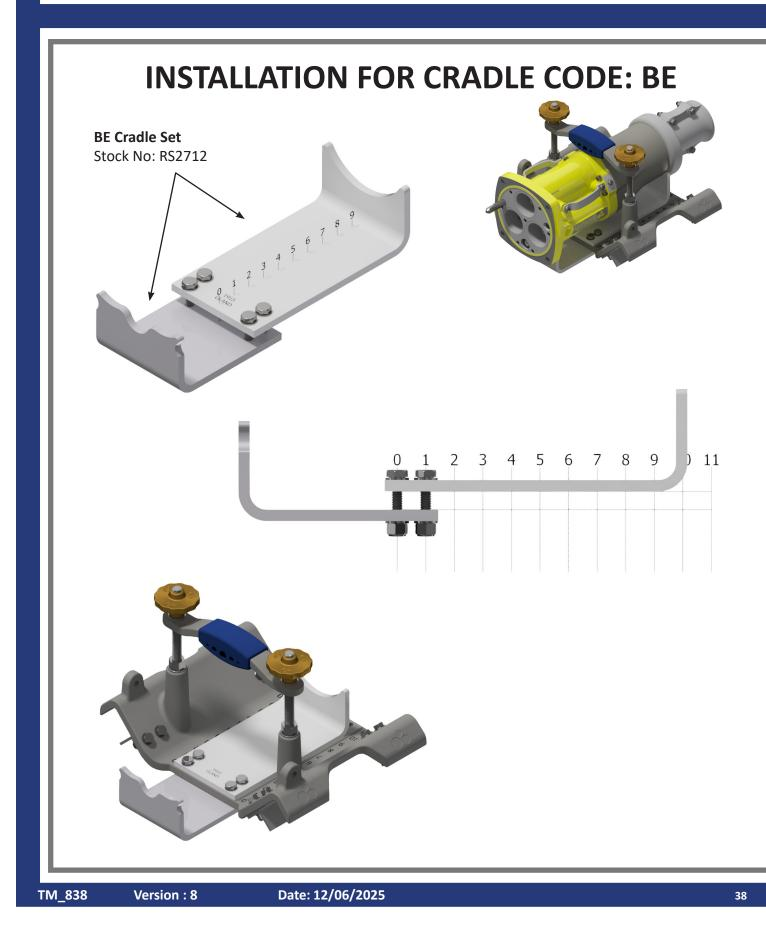




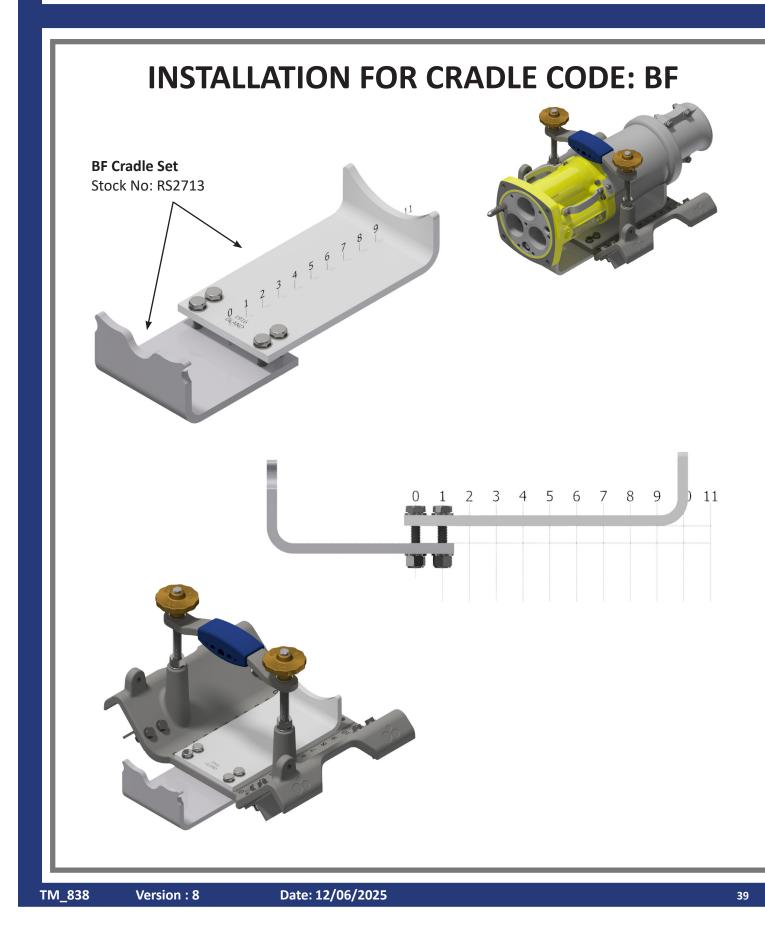




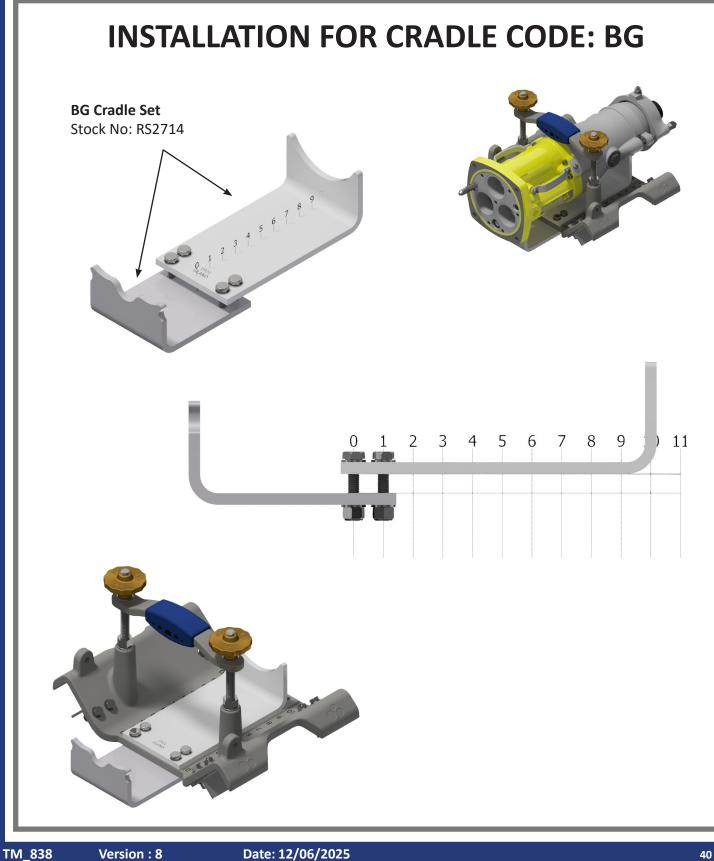




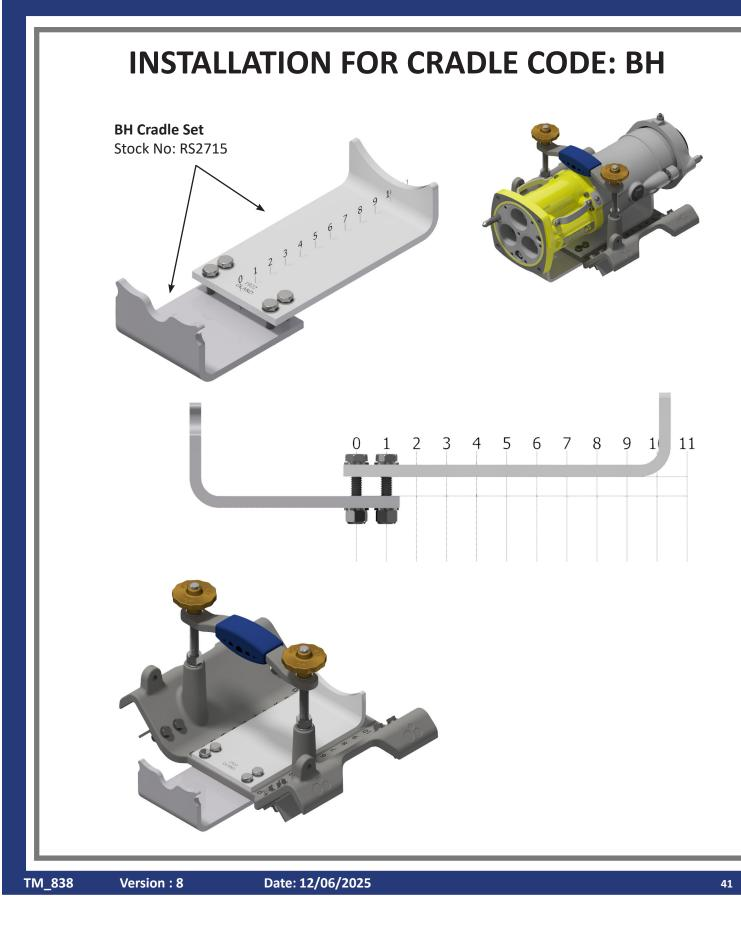




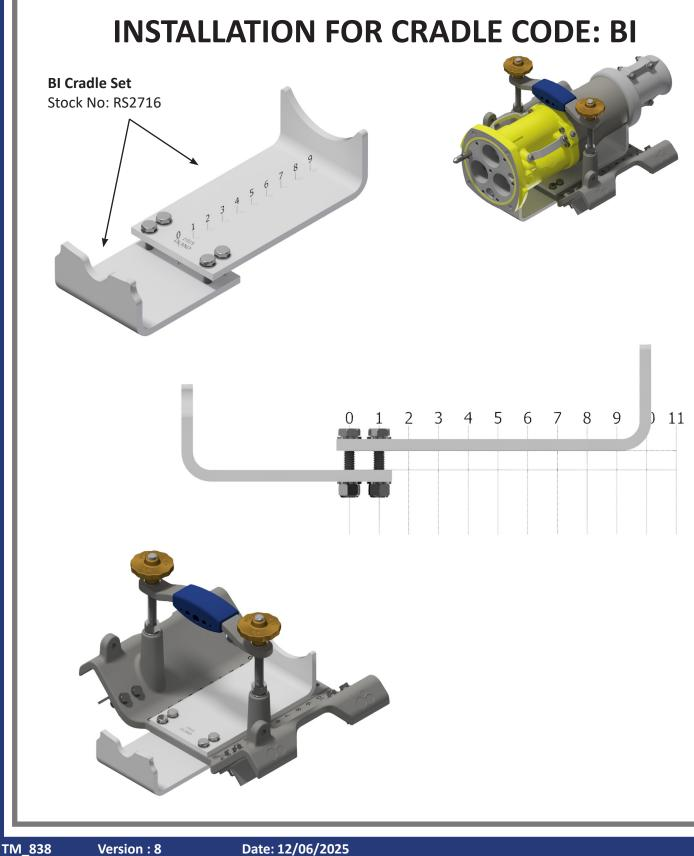




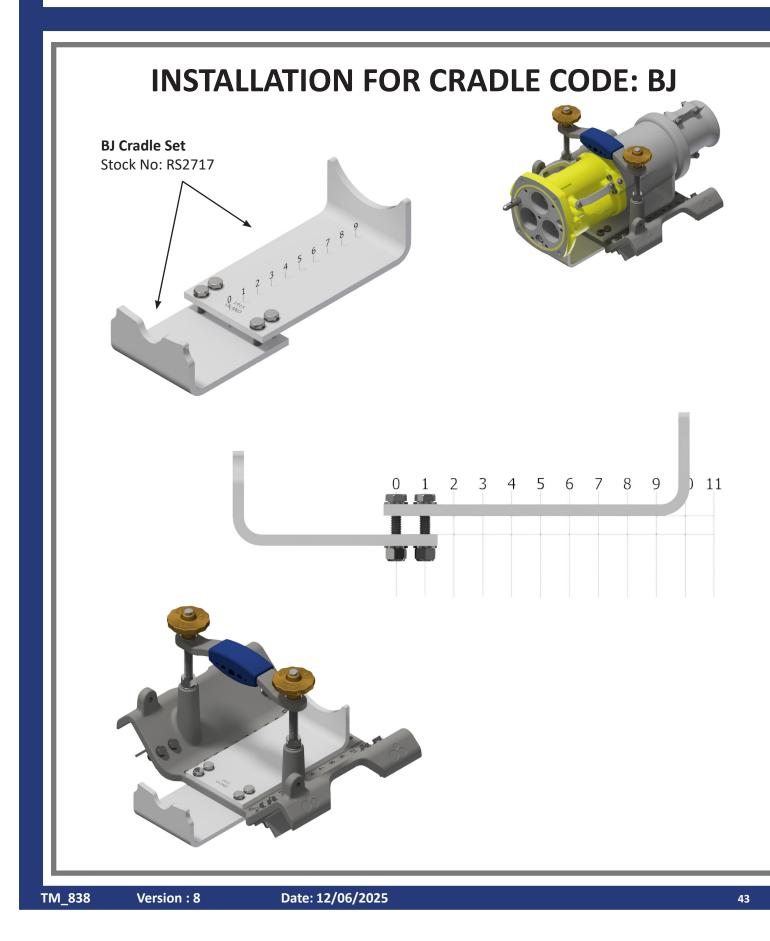




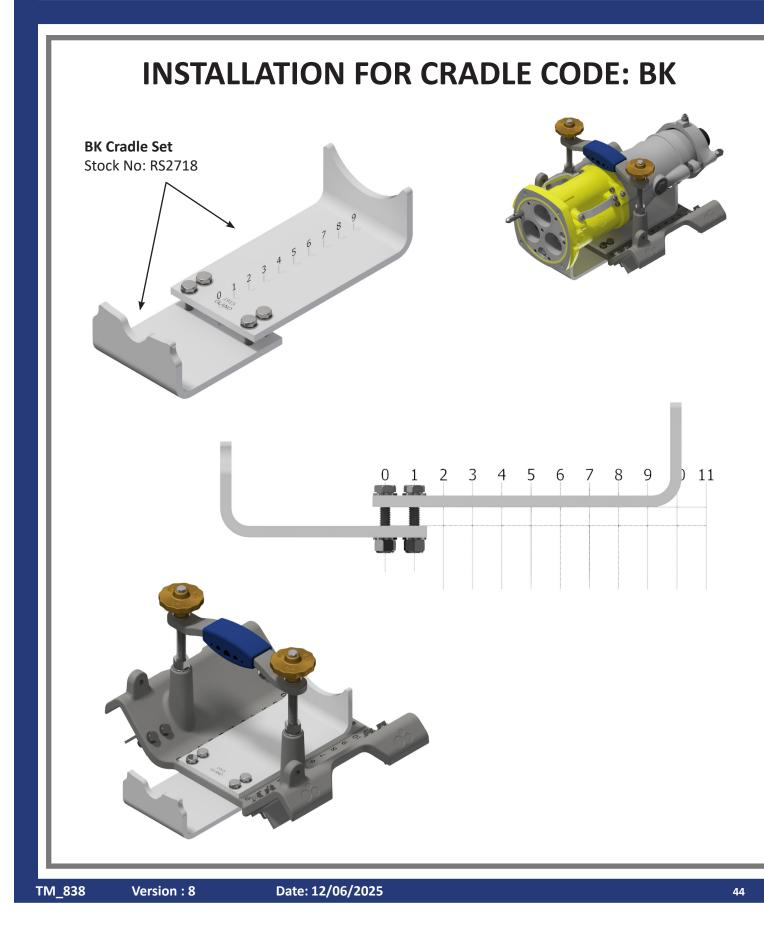




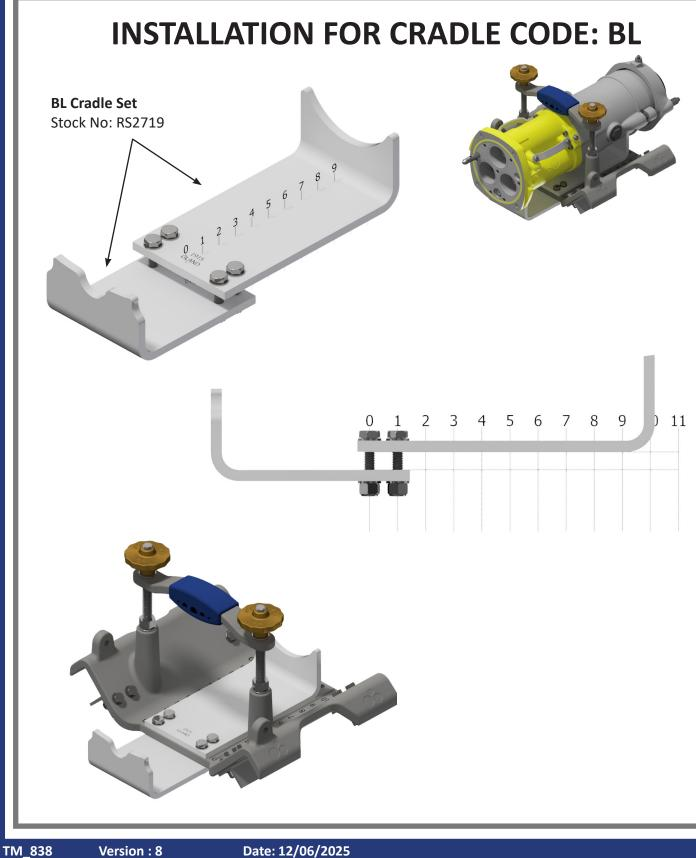




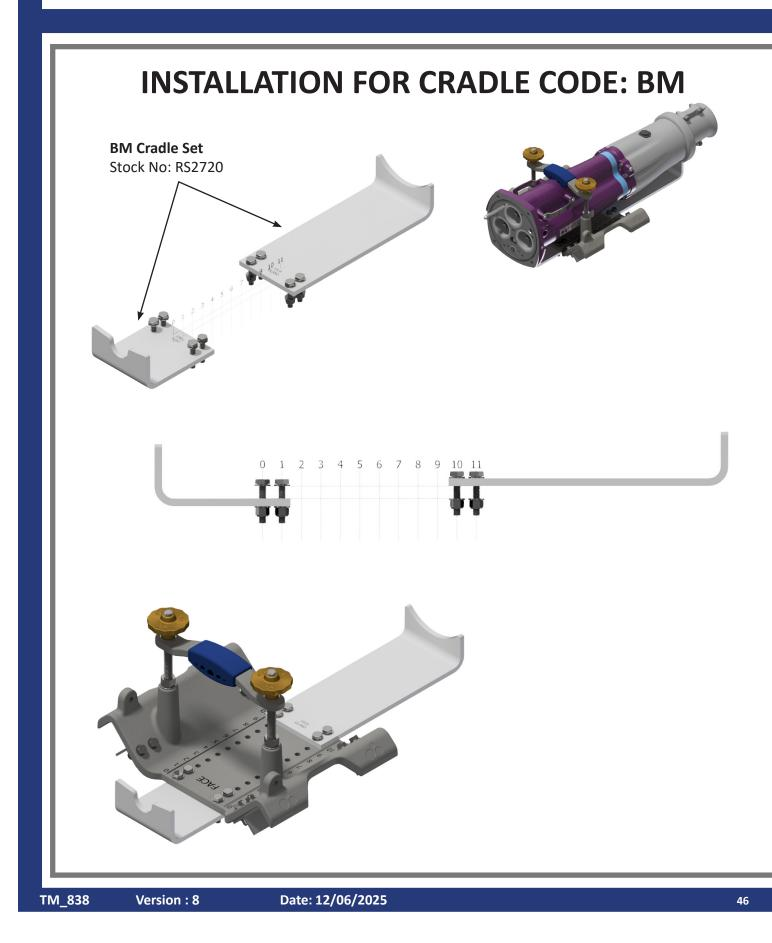









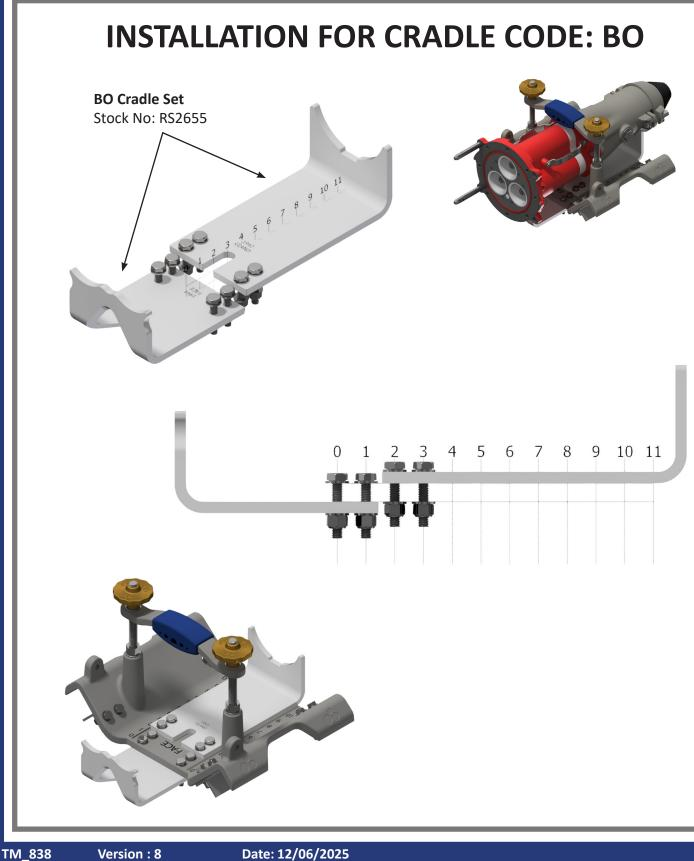




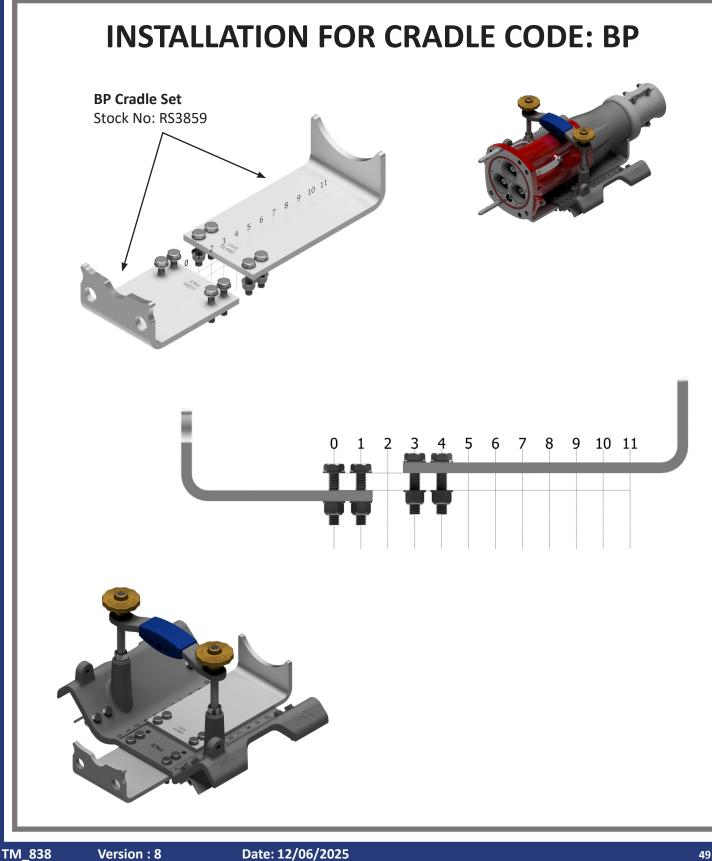




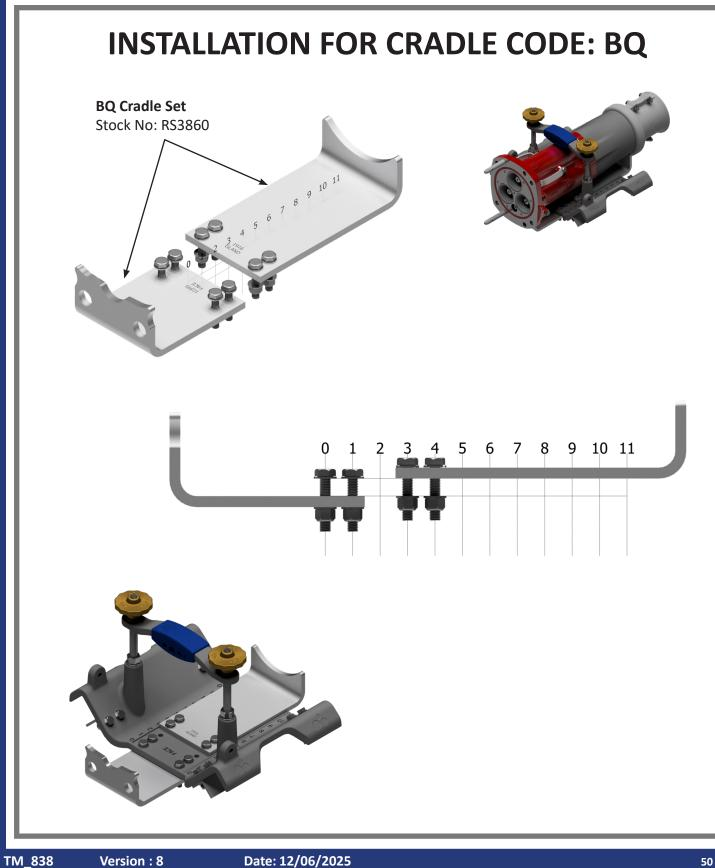




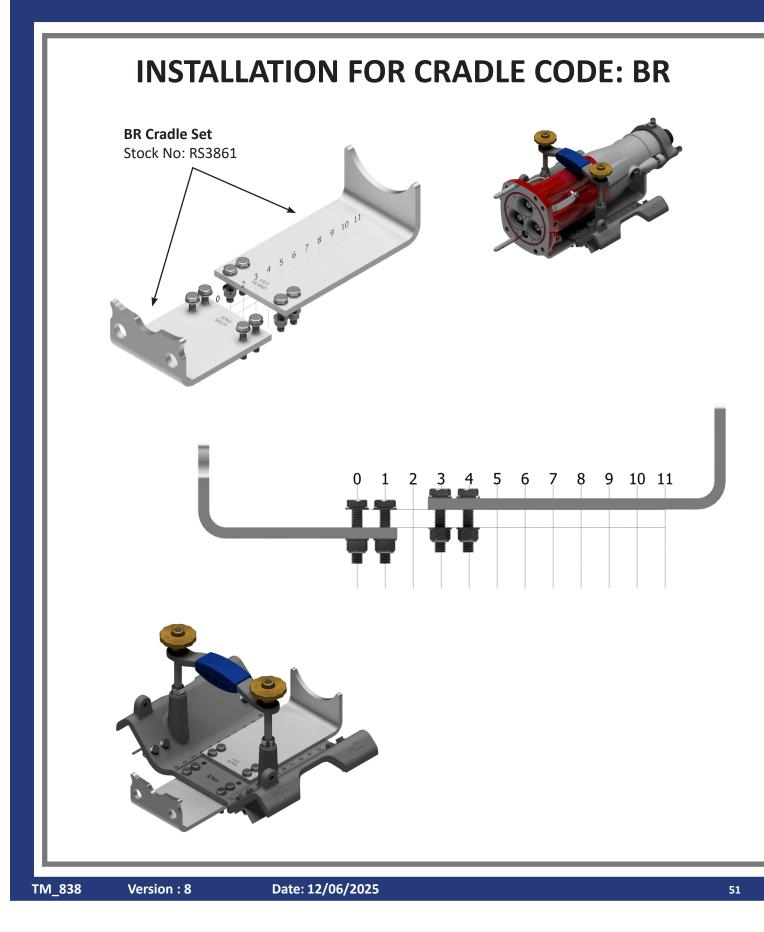




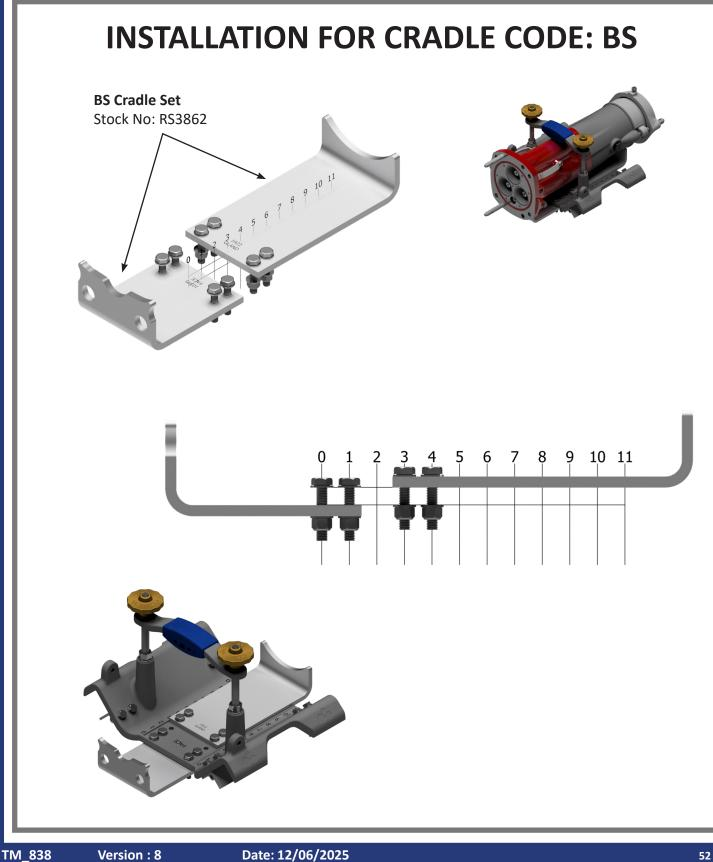












SKID ASSEMBLY INSTRUCTIONS









1.3

Assemble Fixed Leg to cat skid end Plate using: 2 x RS2722 – Cat Skid Fixed Leg Assembly 2 x PN: 2736 – Cat Skid End Plate 12 x PN: 1950-M16 X 45 GR4.6 Z/P SET HEX SET SCREW 24 x PN: 1945-M16 (17.0X2.0) FLAT Z/P WASHER 12 x PN: 1373-M16 Nylon (Nylock) Nut Note: Don't fully tighten

Spanner sizes required: 2 x 24mm





2.1



2.2



2.3

Spanner sizes required: 1 x 18mm 1 x 19mm

Install fixed saddle using: PN: 2739 – Cat Skid Bolster Saddle PN: 1315-M12x80 GR4.6 Z/P HEX BOLT 2 x PN: 1500-M12 Grade 8.8 (6H) High Tensile Z/P Washer 2 x PN: 1309-M12 HEX NYLON NUT SILVER *Note: Don't fully tighten

TM_838 Version : 8

SKID ASSEMBLY INSTRUCTIONS





3.1





3.3

3.1 - Tighten end plate and fix leg 3.2 – Tighten saddle to fixed legs

Spanner sizes required: 1 x 18mm 1 x 19mm 2 x 24mm





Install swing legs using:

4.1



4.3



2 x RS2723 – Cat Skid Swing Leg Assemble 4 x PN: 1950-M16 X 45 GR4.6 Z/P SET HEX SET SCREW 8 x PN: 1945-M16 (17.0X2.0) FLAT Z/P WASHER 4 x PN: 1373-M16 Nylon (Nylock) Nut *Don't fully tighten leave 1-2mm gap between end plate and swing leg. Must be able to swing. Spanner sizes required: 2 x 24mm

AUSPROOF

SKID ASSEMBLY INSTRUCTIONS











5.4

Attach other saddle: Note its orientation*FACE* to the centre of Skid, using: 1 x PN: 2739 – Cat Skid Bolster Saddle 4 x PN: 1933-CAT Skid under rail slider 8 x PN: 1203-M10x35 GR4.6 Z/P HEX SET SCREW 16 x PN: 1091-M10x21x1.6 Z/P SILVER FLAT WASHER 8 x PN: 1193-M10 Z/P NYLON NUT SILVER

Spanner sizes required: 1 x 16mm 1 x 17mm







6.2





6.4

Install coupler clamp assembly 2 x PN: RS2680- CAT Skid saddle clamp w rubber 4 x PN: 1928-CAT nut 8 x PN: 1089-M16 Z/P SILVER HEX NUT 4 x PN: 1932-CAT Threaded rod M16 x 325mm 12 x PN: 1945-M16 (17.0X2.0) FLAT Z/P WASHER *Note: Set stud length to ensure not protruding CAT nut

Spanner sizes required: 2 x 24mm

TM_838

SKID ASSEMBLY INSTRUCTIONS







7.3

Install handle and arms to saddles 1 x PN: 1929-CAT skid racking handle 2 x PN: 1930-CAR skid push arm 4 x PN: 1083-M10x50 GR4.6 Z/P HEX SET SCREW 8 x PN: 1091-M10x21x1.6 Z/P SILVER FLAT WASHER 4 x PN: 1193-M10 Z/P NYLON NUT SILVER *Note: Don't fully tighten, must be able to swing.

Spanner sizes required: 1 x 16mm 1 x 17mm







8.2



8.3

Fix arms to the outside of the handle using: 2 x PN: 1203-M10x35 GR4.6 Z/P HEX SET SCREW 6 x PN: 1091-M10x21x1.6 Z/P SILVER FLAT WASHER 2 x PN: 1193-M10 Z/P NYLON NUT SILVER *Note: Don't fully tighten, must be able to swing.

Spanner sizes required: 1 x 16mm 1 x 17mm



AUSPROOF

SKID ASSEMBLY INSTRUCTIONS









9.3





9.4

Fix CAT skid toggle to skid end plate using: 4 x PN: RS2724-CAT Skid toggle 4 x PN: 1083-M10x50 GR4.6 Z/P HEX SET SCREW 8 x PN: 1091-M10x21x1.6 Z/P SILVER FLAT WASHER 8 x PN: 1743-CAT Toggle spacer 4 x PN: 1193-M10 Z/P NYLON NUT SILVER *Note: Don't fully tighten must be able to swing

Spanner sizes required: 1 x 16mm 1 x 17mm

SKID ASSEMBLY INSTRUCTIONS



Fix CAT skid cable clamp all sizes 4 x PN: 2764-CAT Skid cable clamp- all sizes 4 x PN: 1083-M10x50 GR4.6 Z/P HEX SET SCREW 4 x PN: 1193-M10 Z/P NYLON NUT SILVER *Note: Don't fully tighten, must be able to swing.

Refer to the images below for the correct cable position.

Spanner sizes required: 1 x 16mm 1 x 17mm



45-65mm Cable



65-85mm Cable



85-105mm Cable



105-120mm Cable

SKID ASSEMBLY INSTRUCTIONS







11.2

Fix toggles to clamps 2 x PN: RS2740-CAT Skid cable clamp toggle 2 x PN: 1083-M10x50 GR4.6 Z/P HEX SET SCREW 2 x PN: 1193-M10 Z/P NYLON NUT SILVER 4 x PN: 1091-M10x21x1.6 Z/P SILVER FLAT WASHER

Spanner sizes required: 1 x 16mm 1 x 17mm





12.1

Fix eye bolts to end plate 2 x PN: 1949-M24 Z/P Eye bolts 2 x PN: 1948-M24 Z/P WASHER GRADE 8.8 2 x PN: 1947-M24 Z/P NYLON NUT

Spanner sizes required: 1 x 36mm

CRADLE STOCK NUMBERS 2 x Cradles are required per 1 skid

Stock Number	Description	Installation Page
RS2682	CAT Cradle Plate AA Set (11 8B KA Body — KA Small Housing)	8
RS2683	CAT Cradle Plate AB Set (11 8B KA Body — KA Large Housing)	9
RS2684	CAT Cradle Plate AC Set (11 8B KA Body — KANS Small Housing)	10
RS2685	CAT Cradle Plate AD Set (11 8B KA Body — KANL Large Housing)	11
RS2686	CAT Cradle Plate AE Set (15KA Body — KA Small Housing)	12
RS2687	CAT Cradle Plate AF Set (15KA Body — KA Large Housing)	13
RS2688	CAT Cradle Plate AG Set (15KA Body — KANS Small Housing)	14
RS2689	CAT Cradle Plate AH Set (15KA Body — KANL Large Housing)	15
RS2690	CAT Cradle Plate AI Set (22KA Body — KA Small Housing)	16
RS2691	CAT Cradle Plate AJ Set (22KA Body — KA Large Housing)	17
RS2692	CAT Cradle Plate AK Set (22KA Body — KANS Small Housing)	18
RS2693	CAT Cradle Plate AL Set (22KA Body — KANL Large Housing)	19
RS2694	CAT Cradle Plate AM Set (25 Body — KA Small Housing)	20
RS2695	CAT Cradle Plate AN Set (25 Body — KA Large Housing)	21
RS2696	CAT Cradle Plate AO Set (25 Body — KANS Small Housing)	22
RS2697	CAT Cradle Plate AP Set (25 Body — KANL Large Housing)	23
RS2698	CAT Cradle Plate AQ Set (11 Old Style Body — OCL Large Housing)	24
RS2699	CAT Cradle Plate AR Set (11 Old Style Body — OCS Small Housing)	25
RS2700	CAT Cradle Plate AS Set (11 Old Style Body — OCNS Small Housing)	26
RS2701	CAT Cradle Plate AT Set (11 Old Style Body — OCNL Large Housing)	27
RS2702	CAT Cradle Plate AU Set (22 Old Style Body — OCL Large Housing)	28
RS2703	CAT Cradle Plate AV Set (22 Old Style Body — OCS Small Housing)	29
RS2704	CAT Cradle Plate AW Set (22 Old Style Body — OCNS Small Housing)	30
RS2705	CAT Cradle Plate AX Set (22 Old Style Body — OCNL Large Housing)	31
RS2706	CAT Cradle Plate AY Set (15 Fibre Body — Fibre Large Housing)	32
RS2707	CAT Cradle Plate AZ Set (15 Fibre Body — Fibre Small Housing)	33
RS2708	CAT Cradle Plate BA Set (35 Body — KA Small Housing)	34
RS2709	CAT Cradle Plate BB Set (35 Body — KA Large Housing)	35
RS2710	CAT Cradle Plate BC Set (35 Body — KANS Small Housing)	36
RS2711	CAT Cradle Plate BD Set (35 Body — KANL Large Housing)	37
RS2712	CAT Cradle Plate BE Set (6.6 Body — KA Small Housing)	38
RS2713	CAT Cradle Plate BF Set (6.6 Body — KA Large Housing)	39
RS2714	CAT Cradle Plate BG Set (6.6 Body — KANS Small Housing)	40
RS2715	CAT Cradle Plate BH Set (6.6 Body — KANL Large Housing)	41
RS2716	CAT Cradle Plate BI Set (8.7 Body — KA Small Housing)	42
RS2717	CAT Cradle Plate BJ Set (8.7 Body — KA Large Housing)q	43
RS2718	CAT Cradle Plate BK Set (8.7 Body — KANS Small Housing)	44


TM_838

AUSPROOF ACCESSORIES

RS2719	CAT Cradle Plate BL Set (8.7 Body — KANL Large Housing)	45
RS2720	CAT Cradle Plate BM Set (35 FO Body — Large Housing)	46
RS2721	CAT Cradle Plate BN Set (35 FO Body — Small Housing)	47
RS2655	CAT Cradle Plate BO Set (Ex118BSS/RF — Small Housing)	48
RS3859	CAT Cradle Plate BP Set (11KA 4B Body — KA Small Housing)	49
RS3860	CAT Cradle Plate BQ Set (11KA 4B Body — KA Large Housing)	50
RS3861	CAT Cradle Plate BR Set (11KA 4B Body — KANS Small Housing)	51
RS3862	CAT Cradle Plate BS Set (11KA 4B Body — KANL Large Housing)	52



RS2738 - Blank Full Saddle Assembly, NO CRADLES



RS2774 - CAT Skid Cable Clamp SET

••• AUSPROOF NOTES

· · · · · · · · · · · · · · · · · · ·	

6 Shona Avenue Gladstone QLD 4680

Phone: +61 7 4978 4000

Email: ausproof@ausproof.com.au

Website: www.ausproof.com.au